



INFORMATION BULLETIN

All India Sainik Schools Entrance Examination 2021



IMPORTANT INFORMATION AND DATES AT A GLANCE

Important Information and Dates at Glance

FEE DETAILS AND IMPORTANT DATES

Activity	Dates
Online Submission of Application Form	From 20 th October to 19 th November 2020
	(5.00 PM)
Last Date of Successful Transaction of Fee	19 th November 2020(11.50 pm)
through Credit/Debit Card/Net-	
Banking/Paytm	

Fee Payable by candidates in INR:

Category	Fee payable
General/Wards of Defence personnel and ex-	Rs.550/- (Rupees five hundred and fifty
servicemen/OBC(NCL)* as per central list	only)
Scheduled castes/Scheduled tribes	Rs.400/-(Rupees four hundred only)

*OBC-NCL List (other backward classes-non creamy layer) as per the Central List of other backward classes available on the website of National Commission for Backward Classes(NCBC), www.ncbc.nic.in, as on the first day of the month in which the process of Online Admission Form for AISSEE commences. Candidates falling within this list may mention OBC-NCL in the Category column. State/ UT list OBC(NCL) who are not in the Central List of OBC(NCL) must not choose the category "OBC-NCL".

Note: The fee as mentioned above is exclusive of any taxes or service charges payable to banks/payment organisations, that may be applicable Fee as mentioned above is non-refundable. Fee once paid will not be refunded under any circumstances.

Correction of details filled in application Form on	23 rd November 2020 to 29 th November 2020	
Website only		
Downloading of Admit Cards from NTA website	23 rd December, 2020 (Tentative)	
Date of Examination	10 th January 2021 (Sunday)	
Duration of examination	Exam for admission to Class VI: 150 minutes	
	Exam for admission to Class IX: 180 minutes.	
Timings of examination	Exam for admission to Class VI:	
	10.00 am to 12.30 pm	
	Exam for admission to Class IX: 10.00 am, to	
	1.00 pm	
Exam centre	As indicated in the admit card	
Display of scanned OMR answer sheets,	Will be announced on NTA website later	
Question Paper Sets and answer keys		
Websites	www.nta.ac.in; https://aissee.nta.nic.in	
Declaration of results	Will be announced on NTA website later	

- Candidates can apply for AISSEE 2021 "Online" only on the website <u>https://aissee.nta.nic.in</u>. The Application Form other than online mode will not be accepted.
- 2. Only one application is to be submitted by a candidate.
- 3. If a candidate submits more than one Application Form for admission to the same level, all his/her Application Forms shall summarily be rejected.
- 4. Candidates must follow the instructions strictly as given in the Information Bulletin and on NTA website https://aissee.nta.nic.in. Candidates not complying with the instructions shall be summarily disqualified.
- Candidates must ensure that e-mail address and mobile number provided in the online application form are their own or that of their parents, as all information/ communication will be sent by NTA through e-mail on the given e-mail address or SMS on given mobile number only.
- 6. Instructions for filling Online Application Form:
 - Download and read the Information Bulletin carefully to ensure your eligibility.
 - Follow the steps given below to Apply Online:
 - Step-1: Apply for Online Registration using unique Email ID and Mobile No.
 - Step-2: Fill in the Online Application Form and note down the system generated Application No.

Step-3: Upload the following documents:

- Scanned images of Candidate's Photograph (file size: 10 kb 200 kb) in JPG/JPEG format
- Candidate's Signature (file size: 4kb 30kb) in JPG/JPEG format.
- Candidate's left-hand thumb impression. (file size 10 kb -50 kb) in JPG/JPEG format.
- (In case of any eventuality of left thumb being unavailable, right hand thumb impression may be used)
- Date of Birth Certificate
- Domicile Certificate
- Caste/ Community/ Category Certificate
- Certificate of service (for Defence category-serving) and PPO for Exservicemen, as applicable.
 - (The certificates as detailed above: File size (100 kb to 400 kb) in JPG or JPEG format).
 - (If the information given or documents uploaded are not correct or incomplete or cannot be corroborated with the required original certificates at the time of

admission, the candidate is liable to be rejected and admission denied to him or her)

Step-4: Pay fee using SBI/ICICI Bank/Paytm Payment Gateway through Debit Card/Credit Card/Net Banking/UPI and keep proof of fee paid. In case the Confirmation Page is not generated after payment of fee, then the transaction is cancelled and amount will be refunded to the candidate's account. However, the candidate has to make another transaction, in case the Confirmation Page is not generated.

Download save and print copies of confirmation page after successful remittance of fee and keep copies safely for future reference.

All the 4 steps can be done together in one go or at different times.

- 7. The final submission of Online Application Form will remain incomplete if Step-3 and Step-4 are not complete. Such forms will stand rejected and no correspondence on this account will be entertained.
- 8. Candidates are advised to keep the application number and password generated during registration confidential and use them to view registration data and download admit card, results etc.
- 9. Any request to change the exam centre, date and time provided on the admit card shall not be considered under any circumstances.
- 10. No request for refund of fee once remitted by the candidate will be entertained by NTA under any circumstances.
- 11. The entire application process of AISSEE 2021 is online, including uploading of scanned images, certificates, Payment of Fees, and Printing of Confirmation Page. Therefore, candidates are not required to send/submit any document(s) including Confirmation Page to NTA through Post/ Fax/ by Hand.
- 12. Candidates are advised to keep visiting the NTA website https://aissee.nta.nic.in regularly for all examination related updates and to check their emails. However Candidates are advised to visit the respective school website for information about the school.
- 13. Candidates are NOT allowed to carry Instrument/ Geometry/ Pencil box, Handbag, Purse, cap, goggles, jackets, any kind of Paper/ Stationery/ Textual material (printed or written material), Eatables (loose or packed), Mobile Phone/ Ear Phone/ Microphone/ Pager, Calculator, DocuPen, Slide Rules, formulae, Log Tables, whitener, Camera, Tape Recorder, Electronic Watches with facilities of calculator, any metallic item or electronic gadgets/ devices, pointed instruments etc in the Examination Hall/Room.

DISCLAIMER

- 1. Candidates are advised to read the Information Bulletin carefully and go through the instructions regarding filling of Online Application Form given on AISSEE 2021 website https://aissee.nta.nic.in, before starting online registration.
- 2. Candidate should ensure that all information entered during the online registration process is correct.
- 3. Online information provided by candidates like name of candidate, gender, contact/ address details, category, educational qualification details, date of birth, etc during online registration for AISSEE 2021 will be treated as correct/final and NTA will not entertain, under any circumstances, any request for change in information provided by the candidates.
- 4. NTA disclaims any liability that may arise to candidate(s) due to incorrect information provided by the candidate(s) during online registration process.
- 5. NTA does not edit /modify/alter any information entered by the candidates after completion of registration process under any circumstances. Any request for change in information thereafter will not be entertained. Therefore, aspirants are advised to exercise utmost caution while filling up correct details in registration system.

Usage of Data and Information:

NTA can use the data provided by the candidate for internal purpose(s) including training, research and development, analysis and other permissible purpose(s).

Help Desk:

Candidates can call on any of the following numbers of NTA for any assistance/clarification:

8287471852, 8178359845, 9650173668, 9599676953, 8882356803

Help Desk will be open from 10.00 am to 5.00 pm.

They can also write to NTA at aissee@nta.ac.in.

Candidates are advised to quote their application number, email ID and mobile number in their correspondence with NTA or the respective schools.

INDEX

Sr NO	Subject	Page No
1	Chapter 1-Introduction	6
2	Chapter 2-About AISSEE-2021	7
3	Chapter 3- General Information	8
4	Chapter 4- Eligibility Requirements	13
5	Chapter 5- Admission and Reservations	14
6	Chapter 6- Steps in filling up the Examination Form	17
7	Chapter 7-Barred items	22
8	Chapter 8- Information for Parents/Guardians	23
9	Chapter 9-Admit Card	25
10	Chapter 10-Instructions to be followed in the examination hall	26
11	Chapter 11-Use of unfair means/malpractice	29
12	Chapter 12-Post exam activities and Declaration of results	31
13	Chapter 13- Special Instructions regarding COVID-19	35
	Appendices (I to X)	36 - 70

CHAPTER I

1.1 ABOUT NATIONAL TESTING AGENCY (NTA)

The Ministry of Education (MOE), Government of India (GOI) has established National Testing Agency (NTA) as an independent autonomous and self-sustained premier examining organization under the Societies Registration Act, 1860 for conducting efficient, transparent and international standards exams in order to assess the competency of candidates for admissions to premier higher educational institutions.

The objectives of NTA, inter-alia, include:

- i. To conduct efficient, transparent and international standard exams in order to assess the competency of candidates for admission.
- ii. To undertake research on educational, professional and examining system to identify gaps in the knowledge systems and take steps for bridging them.
- iii. To produce and disseminate information and research on education and professional development standards.

1.2 ABOUT SAINIK SCHOOLS SOCIETY (SSS)

Sainik Schools Society (SSS) is an autonomous organisation under the Ministry of Defence, Govt of India. The Society runs Sainik Schools. Sainik Schools are English medium residential schools affiliated to CBSE. Sainik Schools prepare Cadets to join the National Defence Academy (NDA), Khadakwasla (Pune), Indian Naval Academy, Ezhimala and other Training Academies for officers. At present there are a total of 33 Sainik Schools across the country. List of schools is given in **Appendix -I**

CHAPTER 2 ABOUT AISSEE 2021

2.1 ADMISSION:

Sainik Schools Society (SSS) offers admission to Class VI and Class IX for the academic year 2021-22, Admission is based on the performance of candidates in the All India Sainik Schools Entrance Examination (AISSEE). The final selection is based on school-wise, classwise, category-wise rank in merit list of the Entrance examination, medical fitness approved by competent Medical authorities and verification of original documents.

AISSEE 2021 will be conducted by National Testing Agency (NTA). A candidate is allowed to apply for admission to only one Sainik School. For details about the school, kindly visit the school website concerned.

2.2 ROLE OF NTA:

The responsibility of NTA is limited to inviting online applications for AISSEE 2021, conduct of the AISSEE 2021, processing and declaration of result and providing the merit list to the SSS.

2.3 DATE OF AISSEE 2021:

AISSEE 2021 will be held on 10th January 2021 (Sunday).

For admission to Class VI: From 10.00 am to 12.30 pm For admission to Class IX: From 10.00 am to 1.00 pm

The schedule will remain unaltered even if the date of the exam is declared a Public Holiday.

2.4 IMPORTANT WEBSITES:

The official website of NTA is https://aissee.nta.nic.in

All the exam related information as amended from time-to-time, if any, will be available on this website only. Candidates must regularly view this website for exam updates.

Candidates are also advised to be in touch with the website of the concerned Sainik School for admission to which they had applied. List of Website addresses of the schools is available in **Appendix I.**

CHAPTER 3 GENERAL INFORMATION

3.1 GENERAL INSTRUCTIONS

AISSEE 2021 will be conducted as per the guidelines of the Sainik School Society (SSS).

- Merely appearing and passing in AISSEE 2021 does not confer any right to the candidate for admission to the Sainik Schools.
- The selection and admission to Sainik Schools is subject to fulfilling the admission criteria, eligibility, rank in merit list, medical fitness, verification of original documents and such other criteria as may be prescribed by the SSS.
- Applications of candidates submitting false and fabricated information will be rejected and such candidates will be further debarred from appearing in examinations conducted by NTA.
- Incomplete application and applications not in accordance with instructions are liable to be rejected without any further intimation.
- The examination fee once deposited will not be refunded. Fee will neither be carried forward to a future examination nor refunded.
- Applications once submitted cannot be withdrawn. Candidates must note that mere
 deduction of fee from the bank account is not a proof of fee payment. The payment
 should be supported by fee payment and generation of Confirmation Page.
- Instructions in the Information Bulletin may change /be updated based on decisions taken by the NTA and other authorities from time to time. Candidates are advised to regularly check the website http://aissee.nta.nic.in for any further updates or information.
- NTA reserves the right to withdraw permission, granted inadvertently if any, to any candidate who is not eligible to appear in the AISSEE 2021 even though the Admit Card had been issued by the NTA.
- Candidate's admission to AISSEE 2021 is purely provisional and is subject to fulfilment of eligibility criteria prescribed by the SSS as applicable.
- In case of any ambiguity in interpretation of any of the instructions/ terms/ rules/criteria regarding determination of eligibility/conduct of examination/ registration of candidates/information contained therein, the interpretation of the SSS shall be final and binding.

3.2 SCHEDULE OF EXAMINATION

Schedule for important examination related activities has been given in the following table. However, candidates are requested to keep themselves updated about the schedule through NTA and AISSEE website https://aissee.nta.nic.in.

Online Submission of Application Form	20 th October 2020 to 19 th November
	2020 (Upto 5.00 PM)
Last Date of Successful Transaction of	19 th November 2020 (Upto 11.50 PM)
Fee through Credit/Debit Card/Net-	
Banking/Paytm	
Correction of details filled in Application	23 rd November 2020 to
Form on Website only	29 th November 2020
Downloading of Admit Cards from NTA	23 rd December, 2020 (Tentative)
website	
Date of Examination	10 th January 2021(Sunday)

3.3 DURATION OF EXAMINATION:

Exam for admission to	Duration	From	То
VI Std	150 minutes	10.00 am	12.30 pm
IX Std	180 minutes	10.00 am	1.00 pm

Centre: As indicated on the Admit Card

Display of Attempted Question Paper and Provisional Answer Keys: To be announced later Website https://aissee.nta.nic.in

3.4 SCHEME OF EXAMINATION

Mode of Examination: Paper pencil on OMR answer sheets for admission to both Class VI and Class IX.

Type of Questions: Multiple Choice Questions

Scheme of Examination is as follows:

For VI Std (Based on topics listed in Appendix-II)

Section	Topic	No. of Questions	Marks for each correct answer	Total marks
Α	Mathematics	50	3	150
В	Intelligence	25	2	50
С	Language	25	2	50
D	General Knowledge	25	2	50
	Total	125		300

For IX Std (Based on topics listed in Appendix- III)

Section	Topic	No. of Questions	Marks for each correct answer	Total marks
Α	Mathematics	50	4	200
В	Intelligence	25	2	50
С	English	25	2	50
D	General Science	25	2	50
Е	Social Science	25	2	50
	Total	150		400

There is no negative mark for a wrong response.

3.5 MEDIUM OF EXAMINATION

For admission to Class IX: English only

For admission to Class VI:

English

• Hindi

Assamese

Bengali

Gujarati

Kannada

Malayalam

Marathi

Odiya

Punjabi

Tamil

• Telugu

Urdu

- i. A candidate can choose any of the above languages irrespective of school applied for.
- ii. Option of medium of Question Paper should be carefully chosen while filling in the Application Form. The option once exercised cannot be changed.
- iii. Candidates opting for English or Hindi would be provided bilingual Exam Booklet (i.e. in English and Hindi).
- iv. Candidates opting for Regional languages would be provided Exam Booklet in the language opted by the candidate in their application form and English.
- v. In case of any ambiguity in translation/construction of a question in the exam, its English version (except for the Language section questions) shall be treated as final and the decision of NTA shall be final in this regard.

Candidates passing in AISSEE 2021 would be eligible for admission, irrespective of the medium of the examination, subject to meeting other eligibility criteria.

3.6 SYLLABUS FOR THE EXAM

Syllabus is as prescribed by the SSS. Topics covered are in Appendix II and III

Question papers of the earlier exams will be available on the NTA website www.nta.ac.in

3.7 CENTRES / CITIES FOR AISSEE 2021:

List of cities where the AISSEE - 2021 will be conducted is given at Appendix IV.

Candidates opting for admission to a Sainik School should choose only the designated exam cities linked to that school. The exam cities are mostly within the State/UT in which the particular Sainik School is located or in the neighbouring State/Union Territory. For example, if a student is opting for admission to Sainik School Kodagu, Karnataka, he/ she should choose the designated exam cities for Sainik School Kodagu.

Candidates domiciled in Telangana will be considered to be part of the Home State of Andhra Pradesh. So also, candidates domiciled in Ladakh will be considered to be part of the Home Union Territory of Jammu and Kashmir.

While filling up Online Application Form, candidates should select four Convenient City Codes from **Appendix IV** as their choice of centre cities in order of their priority.

NTA will not be responsible for any inconvenience due to incorrect selection of city codes by the candidates.

In case, the number of candidates opting for a city is less than a certain minimum, NTA reserves its right not to allot any centre in that City.

In case, the number of candidates opting for a city as centre with Regional language (other than English and Hindi) is less than certain minimum, candidates may be allotted Centre in another city irrespective of the city opted by the candidates for appearing in the examination.

Though, every effort will be made to allot a centre in one of the cities selected by the candidate, the NTA reserves its right to allot a centre in a city other than the candidate's choice.

Allotment of centres will be done by the computer and there will be no human intervention.

Note: All efforts will be made by NTA to consider the comfort and convenience of candidates while allotting centres.

<u>Caution</u>. Candidates/ Parents/ Guardians are cautioned not to fall prey to unscrupulous touts, crooks and fraudsters who may make false, bogus and misleading assurances/ claims while approaching them (using spoofed emails, SMS, fake telephone calls or forged documents or personally in the name of NTA/ Sainik Schools Society)for assistance with admission in exchange of monetary considerations. They are also likely to collect personal data of the aspiring candidates which may be misused by them in future. Neither NTA nor

Sainik Schools Society has authorised any person or agency to offer help for online registration and support for AISSEE-2021 on their website or to use the name, logo and their website contents. It is hereby made clear that NTA or Sainik Schools Society do not have any agents or touts, liaison, admission offices, representatives or any other office/ school than those mentioned on the official website. In case candidates are approached by any such agent promising undue favour, they should not respond to such offers and should immediately approach the police authorities if the situation so warrants. Candidates could get their grievances addressed and ascertain the status of their candidature from the public grievances and nodal officers at NTA.

CHAPTER 4 ELIGIBILITY REQUIREMENTS

4.1 ELIGIBILITY TO APPEAR IN AISSEE 2021

For admission to Class VI:

- A candidate should be between 10 and 12 years as on 31 March 2021 for admission to Class VI, i.e. he/she should have been born between 01 April 2009 and 31 March 2011 (both days inclusive) for admission to the academic year 2021-22.
- Admission for Girls is open for Class VI. Age criteria is same as boys. Candidates
 are advised to check the availability of seats for girls from Appendix VI carefully.

For admission to Class IX:

- A candidate should be between 13 and 15 years as on 31 March 2021, for admission to Class IX, i.e. he/ she should have been born between 01 April 2006 and 31 March 2008 (both days inclusive). Admission to Class IX is not open for girls.
- He/ she should have passed Class VIII exam from a recognized school at the time of admission.

4.2 PASSING MARKS FOR ADMISSION:

A candidate is eligible for admission to the Sainik Schools, if he/ she secures a minimum of 25% marks in each subject of the exam and 40% marks in aggregate of all the subjects of AISSEE 2021. However, admission will be based on relative merit (in AISSEE) of candidate in his/ her category in the school opted by him/ her, medical fitness and verification of requisite documents.

However, no minimum marks are prescribed for candidates belonging to Scheduled Caste or Scheduled Tribe category. They will be admitted on the basis of inter-se merit at the Entrance Examination within their respective categories, subject to medical fitness and verification of requisite documents.

CHAPTER 5 ADMISSION AND RESERVATIONS

5.1 ADMISSION:

Candidates are advised to go through the Admission Policy/procedure hosted on the website of the Sainik Schools and understand the procedure clearly.

Tentative Intake at Class VI and Class IX level in each of the Schools is given in **Appendix VI.**

Registration for admission is for a particular school, under a particular category opted by the candidate. Admissions will be made purely on merit within each category based on the marks secured in the entrance exam subject to medical fitness and verification of requisite documents.

5.2 RESERVATION:

67% of the seats are reserved for candidates domiciled in the State/ UT where the Sainik School is located.

33% of the seats are reserved for candidates from Other States and Union Territories(UT).

Within each Category of Home State/ UT and Other States/ UT quota, seats will be reserved on the following lines:

- a) 15% of the seats are reserved for the category Scheduled Caste (SC),
- b) 7.5% for the category Scheduled Tribe (ST) and
- c) 27% for the category Other Backward Classes belonging to the Non Creamy layer (OBC-NCL) as per the central list.

Thus, 49.50% of the seats in Sainik School are reserved on the above mentioned lines.

Out of the balance 50.50% of the seats in the Home State/ UT and Other States/ UT quota, 25% of the seats are reserved for the wards of defence personnel and ex-servicemen.

In "Other States/ UT" quota, seats will be allotted in each category as per merit, subject to a maximum limit of 25% of vacancies in the category for any State or Union Territory. For example, if there are 10 seats in Other States/UT General Category, not more than 3 seats will be allotted to any one State, i.e. 25% of 10 or 2.5 rounded off to 3.

In Class VI of each Sainik School, 10% of the total vacancies or 10 seats, whichever is more, are reserved for girls.

Please see **Appendix V and VI** for more details in this regard.

Candidates are also advised to regularly check the website https://aissee.nta.nic.in or the respective school website for information on school-wise, class-wise, category-wise tentative

vacancies and school-wise, class-wise, category-wise marks scored by the first candidate and the last candidate called for medical exam, as per the Initial Call List; marks scored by the first candidate and the last candidate admitted to the particular Sainik School as well as Cut-Off marks (total marks scored by the last candidate in the Waiting List in each category of a Class in a Sainik School), as per the Final Merit List.

In case an SC/ST/OBC(NCL) category candidate comes in the general merit on his/ her own, he or she would be admitted against general seat and will not be adjusted against the reserved share of SC/ST/OBC(NCL) seats.

Other Backward Classes-Non Creamy Layer will be as per the central list of Other Backward Classes available on National Commission for Backward Classes (NCBC), Government of India website www.ncbc.nic.in, as on the first day of the month in which the process of Online Admission Form for AISSEE commences. Only the candidates falling in this list may mention OBC(NCL) in the Category Column. These candidates are also required to satisfy the income criteria as laid down. State/ UT list OBC candidates who are not in OBC-NCL (Central List) must not choose OBC- NCL category.

5.3 UNFILLED SEATS:

Unutilised seats in each Sainik School will be allotted in the following stepwise manner:

- Deficiencies in Other States/ UT Reserved Category (SC/ ST/ OBC-NCL) (List B) shall be filled by candidates from Home State/ UT's corresponding Reserved Category (SC/ ST/ OBC-NCL) (List A)
- ii. Deficiencies in Other States/ UT General Category (List B) shall be filled by candidates from Home State/ UT General Category (List A)
- iii. Deficiencies in Defence Category- both Home State/ UT and Other States/ UT in List A and List B shall first be filled by children of Coast Guard or Assam Rifles personnel as per their domicile status and inter se merit, if there are any volunteers from the respective School's Waiting List under any category, after the Final Merit List is published *.
- iv. Further deficiencies in Other States/ UT Defence Category (List B) after reviewing the candidature of the children of Coast Guard and Assam Rifles personnel as given in Para (iii) above, shall be filled by candidates from Home State/ UT Defence Category (List A)
- v. Further deficiencies in Home State/ UT Defence Category (List A) shall be filled by candidates from Home State/ UT General Category (List A)
- vi. Deficiencies in Home State/ UT Reserved Category (SC/ ST/ OBC-NCL) (List A) shall be filled by candidates from Other States/ UT's corresponding Reserved Category (SC/ ST/ OBC-NCL) (List B)+ .
- vii. Deficiencies in categories of Girl Candidates shall be filled up by Boy candidates in the corresponding category.
- viii. Remaining deficiencies in all categories (after the internal transfer of vacancies enumerated above) may be filled up by candidates in Waiting List of other Sainik Schools. Within approximately four weeks after the publication of Final Merit List (during which the initial admission process is scheduled to be completed), Sainik Schools with deficiency in any category/ categories shall notify on all the schools

websites, with details of category-wise unfilled vacancies and marks of the last candidate admitted in each category, inviting applications from candidates in the Waiting List of other Sainik Schools. Balance vacancies in particular categories of any school shall thus be filled as per category-wise combined merit list of the candidates of other Sainik Schools who apply for the seats. By a specified date, candidates who are in the Waiting List of other schools may apply to any one Sainik School only, subject to the following conditions:-

- a) Only candidates who are in the Waiting List for admission at other Sainik Schools are eligible to apply for seats notified by a Sainik School which has deficiencies in particular categories. If it is later found that a candidate had already been offered/ confirmed admission at the original Sainik School, prior to the notification date for filling up vacanices, he or she shall forfeit the seat at both schools (if considered necessary, a Non Availability Certificate (NAC) signed by the Principal of the Sainik School originally applied for, may be called for by the new Sainik School after admission is confirmed).
- b) There should be vacancy in the category to which the candidate applies.
- c) If the candidate is applying to a Sainik School which is located in his or her Home State/ UT, he or she would be considered only for any vacancy under the respective Home State/ UT category (in the relevant sub category as per List-A).
- d) If the candidate is seeking admission under Other States/ UT category (in List-B), there should be vacancy not only in this category (and relevant subcategory) but also within the State wise quota based on the extant criteria. The School shall also notify accordingly.
- e) Candidate should have scored more marks than the total marks scored by the last candidate admitted in the relevant category at the school applied for.
- f) Candidate should have been declared medically fit (if considered necessary, certificate of medical fitness may be endorsed by the Principal of Sainik School originally applied for, after admission to the new Sainik School is confirmed).
- g) Candidates should furnish all mandatory documents/ certificates including AISSEE mark list for the current session.
- ix. After all the above steps, if there are unfilled vacancies in the reserved categories (SC/ST/OBC-NCL), these shall be filled by Home State/ UT General Category (List A).

5.4 IMPORTANT NOTE:

*Wards of Coast Guard/Assam Rifles personnel are advised not to select Defence Category, but are required to select SC, ST, OBC(NCL) or General category option, as applicable. They will be considered for Defence Category only if there are vacancies after the admission of wards of serving and ex-service defence personnel. Wards of Coast Guard/Assam Rifles personnel are not entitled for Defence scholarship.

+ However if any of the reserved categories (SC, ST or OBC-NCL) is/ are not available within the Home State/ UT, the seats shall be distributed among the available categories within the Home State/ UT) in order that 67% of the seats remain with the Home State/ UT. **No change in the category will be entertained** after submission of the application form and no subsequent changes will be effective, except through the "Correction Window".

CHAPTER 6 STEPS IN FILLING UP THE EXAMINATION FORM

6.1 HOW TO APPLY FOR AISSEE 2021:

A candidate can apply for AISSEE 2021, online only at https://aissee.nta.nic.in

Candidates are advised to

- a) Read the Information Bulletin carefully and ensure that they fulfil the eligibility requirements before applying.
- b) Go through Appendix VI of the Information Bulletin, on tentative vacancies in the various Sainik Schools and ensure that there are vacancies in the relevant category in the school being opted by them, before applying.
- c) Keep all required information such as scanned documents of photographs, signature, left hand thumb impression, birth certificate issued by the Municipal Committee/Board/Corporation or Registrar of Births and Deaths or transfer certificate, domicile certificate, caste certificates, service certificate as applicable, ID proof, credit/debit card for making payments, mobile phones for getting OTPs, etc before applying online so that the relevant document can be promptly uploaded.

Step I: Registration Page

Registration

- (i) Candidate's Name/ Mother's Name/ Father's Name as in the school records. Date of Birth in dd/mm/yyyy format as recorded in date of birth certificate/school records
- (ii) Identification Type: Candidates need to provide any one of the following identity details: School ID card or PAN Card or Aadhaar Number (last 4 digits), or Passport Number or any other Photo Identity Card issued by Government.
- (iii) Mobile Number and e-mail Address: Candidates must provide Mobile Number or email address (their own or that of their parents)
- (iv) Provide complete postal address with PIN Code (Correspondence and Permanent address) for further correspondence.

Step II: Fill in the complete Application Form

Fill in the complete Application Form

The application particulars entered in Step-I can be edited before final submission of the Application Form except Mobile No. and Email address, which may not be changed after payment.

Other Backward Classes-Non Creamy Layer will be as per the central list of Other Backward Classes available on National Commission for Backward Classes (NCBC), Government of

India website www.ncbc.nic.in, as on the first day of the month in which registration commences. Only the candidates falling in this list may mention OBC in the Category Column. State/ UT list OBC candidates who are not in OBC-NCL (Central List) must choose "General".

Choice of Schools:

The candidate shall be allowed to select only one Sainik School.

Choice of Examination Cities:

The candidate should select any four cities of their choice for examination of AISSEE 2021 given at **Appendix IV**.

A candidate can opt only **designated exam cities which are linked to the school that they have opted.** Allotment of Centre is made by computer and there is no human intervention.

Choices once exercised will not be changed under any circumstances.

Note:

- Candidates are advised to verify the correctness of the information provided by them by previewing the online application form before payment. If required candidates may edit their application form before submission.
- Only one application should be submitted by a candidate.
- Once finally submitted, details filled in certain specific fields may be changed only during correction window. After that no communication in this regard will be entertained.
- Registration will be treated as complete only if the fee has been transacted successfully, else the form will be cancelled.
- Candidates are not required to send/ submit hard copy of Confirmation Page to NTA office.
 However, the candidates are advised to retain the hard copy of the Confirmation Page and proof of fee submitted for future need.
- Candidates must note that mere deduction of fee from the bank account is not a proof of fee
 payment. The payment should be supported by updated fee and generation of Confirmation
 Page is the proof of successful submission of Application Form.

Step III: Uploading of scanned images

Candidate's Photograph: to be uploaded

- Passport size Photograph (size: 10 kb to 200 kb) in JPG or JPEG format.
- The photographs must be taken on or after 1st July 2020preferably indicating clearly the name of candidate along with the date of taking the photograph. Photograph should not be with cap or goggles. The focus needs to be on face (80% face coverage, ears clearly visible, on white background)
- Spectacles are allowed only if being used regularly.
- Polaroid and Computer-generated photos are not acceptable.
- Applications not complying with these instructions or with unclear photographs are liable to be rejected.

- Application without photographs shall be rejected.
- The photographs need not be attested. Candidates are advised to keep 6 to 8 passport size and colour photographs with white background.
- Candidates may note that if the photographs uploaded are found to be fabricated or defaced or seem to be hand-made or computer made etc, the application of the candidate will be rejected and the same will be considered as using Unfair Means(UFM) and the candidate would be dealt with accordingly.
- In case someone else's or unrelated photographs have been uploaded, the candidature shall be cancelled and the case will be considered as using UFM. Criminal action as per laws of the country shall also be initiated.

Note: Same Passport size photographs are to be used for uploading with Online Application Form and for pasting on Attendance Sheet at the Examination Centre/Admission.

Candidate's Signature: to be uploaded

- The candidate should put his/ her full signature in running handwriting [not in capital letter] on white paper with Black Ink pen and scan for uploading.
- File size must be between 4 kb to 30 kb in JPG or JPEG format.
- Online Application Forms without uploaded signatures will be rejected.
- In case someone else's signature has been uploaded, the candidature shall be cancelled and the case will be considered as using UFM. Criminal action as per laws of the country shall also be initiated.

Candidate's left hand thumb impression: To be uploaded

 A candidate should affix his/her left hand thumb impression on white paper with Blue Ink and scan for uploading. File size must be between 10 kb and 50 kb in JPG or JPEG format. Further, unclear left hand thumb impression in online application forms will also be rejected.

Note: Candidate must ensure that the uploaded images are clear and proper.

The candidate should scan his/her domicile certificate, caste certificate or service certificate as applicable and the date of birth certificate for uploading. File size must be between 100 kb to 500 kb in JPG or JPEG format.

If domicile certificate of the candidate is not available, the domicile certificate of the parent may be uploaded in the relevant filed. Proof of domicile of successful candidates are to be furnished during admission.

The residence/domicile certificate is to be issued by the concerned authority of State Government/Union Territory certifying that the person bearing the certificate is a domicile/resident of State/Union Territory to whom the certificate is being issued.

Step IV: Payment of Fee and Status of receipt of Online Application Form with Fee:

After completing Step III of online Application Form, candidates may remit the examination fee (Step IV) by choosing the following options:

- Select Debit/Credit Card/Net-banking/UPI- Mode of Payment and Service Provider (Service/Processing charges per transaction & GST (as applicable) to be paid by the candidate) and complete the steps as instructed.
- Print the Confirmation Page after completion of Step-IV i.e. payment through Debit/Credit card/ Net banking/UPI through State Bank of India/ICICI Bank/Paytm as service provider.
- If candidate fails to complete all the steps upto Step IV, the final submission of Online Application will remain incomplete and unsuccessful.
- Generation of Confirmation Page confirms final submission of Application Form. If Confirmation Page has not been generated, this means that Application Form has not been submitted successfully.

Note: In case, the fee payment status is not 'OK' the candidates are advised as follows:

If the fee is paid through credit/debit card and status is not OK, it means the
transaction is cancelled. Therefore, such candidates have to pay the fee once again
and ensure the OK fee status. For cancelled transactions, the amount will,
automatically, be refunded to concerned credit/debit card after the last date of online
submission of Application Form or the process of Fee Reconciliation.

A candidate can make changes in his/her form till payment of fee. He/she will not be allowed to make any changes in the form, after payment of the fee.

6.2 Check List for filling the Online Application Form:

The candidates are advised to ensure the following points before submitting the Online Application Forms:

- (i) Whether they fulfil the prescribed eligibility conditions for the exam.
- (ii) That they have furnished the correct name, address and date of birth
- (iii) That they have furnished the correct domicile State/ UT
- (iv) That they have selected their gender viz. Male/Female correctly.
- (v) That they have selected their category viz SC/ST/ OBC-NCL (Non-Creamy Layer)/ Defence/General correctly.
- (vi) That they have selected the school, class and the exam city correctly
- (vii) Whether they have kept a Printout of Application Form (Confirmation Page) for their own record.

Notes:

The requisite documents (including original) and candidature will be verified at various stages of the exam process against the details provided by the candidates during the online registration/application. The candidature is liable to be rejected if the candidate fails to produce the requisite documents or if the candidate is not able to furnish the requisite documents which corroborates with the details given in the online application form.

Candidates are advised to maintain secrecy regarding their application number and password so as to prevent change of profile or data filled by them by other unauthorised persons.

6.3 QUERY REDRESSAL SYSTEM (QRS)

National Testing Agency (NTA) has established a Query Redressal System (QRS), an online web-enabled system developed by NTA. QRS is the platform based on web technology which primarily aims to enable submission of queries/grievances by the Registered Candidate(s) of AISSEE-2021 Examination with (24x7) facility for speedy and favourable redressal of the queries/grievances. A Unique Registration Number will be generated for tracking the status of the queries/grievances.

The Registered Candidate(s) are advised to use the online facility for speedy and favourable response before mailing their queries on the official email ID of NTA i.e. <u>aissee@nta.ac.in</u>

6.4 COMMON SERVICES CENTRES/ FACILITATION CENTRES

Candidates who are not well conversant and are facing difficulties in the online application due to various constraints, can use the services of Common Services Centre, Ministry of Electronics and Information Technology, Government of India under the Digital India initiatives of Hon'ble Prime Minister. The Common Services Centre (CSC) scheme is a part of the ambitious National e-Governance Plan (NeGP) of Government of India and is managed at each village panchayat level by a Village level Entrepreneur (VLE).

There are more than 1.5 lakhs Common Services Centres (CSC) across the country which will provide the desired support to candidates from urban as well as rural areas in online submission of application form and payment of fee through e-wallet. The list of the Common Services Centre is available on website: www.csc.gov.in.

CHAPTER 7 BARRED ITEMS

Candidates are not allowed to carry the following items inside the examination centre under any circumstances. Candidates will be subjected to extensive and compulsory frisking before entering the exam centre with the help of hand held metal detectors.

- Any stationery item like textual material (printed or written) bits of papers, geometry/pencil box, Plastics Pouch, calculator, pen, scale, writing pad, pen drives, eraser, electronic pen or scanner etc
- Any communication device like mobile phone, blue tooth, earphones, micro phone, pager, health band etc
- Other items like wallet, goggles, handbags, belt, cap etc
- Any watch or wristwatch, bracelet, camera etc
- Any ornaments /metallic item
- Any food item opened or packed
- Any other item which could be used for unfair means, by hiding communication device like microchip, camera, blue tooth device etc.

No arrangement will be made at the centres for keeping any articles, /items belonging to the candidates.

In case any candidate is found in possession of any of the barred items inside the centre it will be considered as use of Unfair Means and action will be taken against the candidate in accordance with the relevant provisions.

CHAPTER 8 INFORMATION FOR PARENTS/GUARDIANS

It is expected that parents/guardians will guide their wards appropriately on the following issues before leaving home for appearing in AISSEE 2021.

Candidates should avoid coming with more than one escort (parent/ guardian). Escorts shall remain outside the gate during the conduct of the examination and therefore it shall be their responsibility to maintain all health and safety norms with respect to COVID-19.

Candidate will not be allowed to enter the exam centre after 9.30 AM. Therefore, the candidate shall leave home well in advance, taking into consideration various factors such as traffic, location of the centre and weather conditions etc. It would be appropriate to visit the centre a day before the examination to confirm the location, distance etc to avoid any problem of reaching late at the centre and then not being allowed to appear in the examination.

Candidate will follow all the instructions and maintain discipline in the examination hall.

Candidate will not breach any examination rule.

Candidate will not use or promote any unfair means activity during the examination.

Candidate will not be allowed to leave the exam hall till all the candidates complete the examination.

Candidate is advised not to attend examination on an empty stomach.

In case the candidate finds another candidate using unfair means in the examination, the same will be immediately informed to the invigilators on duty.

Candidate are permitted to bring only the following items, to the examination centre:

- Admit card with (with Self Declaration on it downloaded from NTA website) with passport size photograph and thumb impression affixed on it
- One passport size photograph to be affixed on attendance sheet
- Valid and original Photo ID proof
- Personal hand sanitizer (50ml)
- Drinking water in a personal transparent water bottle
- Face mask and gloves
- A simple transparent ball point pen

A candidate will not bring any barred items to the centre.

Candidate will co-operate in frisking with the staff at Examination Centre.

Candidate will report at the centre at the time indicated on his/her admit card to make themselves available for compulsory frisking and completing other registration procedures.

Candidates are advised to regularly visit website https://aissee.nta.nic.in and also check registered email /SMS for any update regarding examination.

In case your ward is found breaching any of the above mentioned rules, your ward will not be permitted to enter the examination centre and will not be allowed to appear in the examination.

If your ward indulges in any unwanted activities, he/ she shall be debarred from taking this examination as per rules and shall also be liable for criminal action and or any action as may be deemed fit by NTA.

CHAPTER 9 ADMIT CARD

The Admit Card is issued provisionally to the candidates, subject to the fulfilment of the eligibility conditions.

Admit card will be hosted on the NTA website https://aissee.nta.nic.in15 days prior to the date of the exam.

The candidate has to download the Admit Card from the NTA website using their application number and date of birth and appear for the Examination at the given Centre on Date and Timing as indicated in his/her Admit Card.

Admit card is not transferable to any other person. Impersonation is a legally punishable offence.

No candidate will be allowed to appear at the examination centre, on Date and Timing other than that allotted to him/her in his/her Admit card.

In case candidate is unable to download Admit Card from the website, the candidate should approach the NTA Help Line between 10.00 am and 5.00 pm.

The candidates are advised to read the instructions on the Information Bulletin as well as on the Admit Card carefully and follow them during the conduct of the examination.

In case of any discrepancy in the details filled by the candidate or his/her photograph and signatures shown in the Admit Card and Confirmation Page, the candidate may immediately approach the Help Line between 10.00 am and 5.00 pm. In such cases, candidates would appear in the examination with the already downloaded Admit Card. However, NTA will take necessary action to make correction in the records later.

Note:

- a. Candidate must be in possession of the Admit Card to appear in the examination
- b. Candidate may please note that Admit Card will not be sent by post.
- c. In no case, the duplicate Admit Card for AISSEE 2021 would be issued at the Examination Centres.
- d. Candidate must not mutilate/ disfigure the Admit Card or change any entry made therein.
- e. Candidates are advised to preserve their Admit Card in good condition for future reference.
- f. No Admit Card shall be issued to the candidates whose Applications are found to be incomplete for any reason (including indistinct/ doubtful photographs/without uploaded signatures) or who do not fulfil the eligibility criteria for the examination.
- g. Issue of Admit Card, however, shall not necessarily mean acceptance of eligibility which shall be further scrutinized at subsequent stages of admission process.

CHAPTER 10 INSTRUCTIONS TO BE FOLLOWED IN THE EXAMINATION HALL

The Examination Centre will be opened two (02) hours before the commencement of the exam. Candidates must ensure that they leave home well in advance considering all factors like location of the centre, traffic, weather conditions, etc. Candidates are expected to take their seats after the opening of the Examination Hall.

Date of Examination 10.01.2021(Sunday)

Exam for admission to	Duration	From	То
VI Std	150 minutes	10.00 am	12.30 pm
IX Std	180 minutes	10.00 am	1.00 pm

Activities	Time
Reporting time at the centre	8.00 am
Last Entry to the Examination Centre permitted upto*	9.30 am
Sitting on the seat in the Examination Hall/Room	9.15 am
Announcement of Important Instructions and Checking of Admit	9.30 am to 9.45 am
Cards by the Invigilator	
Distribution of Exam Booklet by the Invigilator	9.45 pm
Writing of particulars on the Exam Booklet by the Candidate	9.50 pm
Exam Commences	10.00 am
Exam Concludes	12.30 pm/1.00 pm
	as the case may be

- a) *However candidates are advised to arrive early to avoid last minute rush and crowding at the Verification Point and the consequent delay in entering the Examination Hall/ Room for important activities like Scanning for temperature, Frisking, Checking of Admit Cards, Identification and Document Verification, Instructions, Writing particulars on Exam Booklet etc
- b) The candidate must show, on demand, the Admit Card for admission in the Examination Hall. A candidate who does not possess a valid Admit Card shall not be allowed to enter the Examination Hall by the Centre Superintendent.
- c) Candidate is to appear in the Examination only from the Examination Centre allotted to him/ her and as reflected in the Admit Card. Under no circumstances, will he/ she be permitted to appear in the Examination at a different Examination Centre.
- d) A seat with the roll number written on it, will be allotted to each candidate. Candidates must find out and occupy their allotted seats. If a candidate is found appearing in the Examination from a seat or room other than the allotted one, his/her candidature shall be cancelled.

- e) During the examination time, the Invigilator will check Admit Card of the candidates to ascertain the identity of each candidate. The Invigilators will also put their own signature in the place provided in the Answer Sheet and on the Attendance Sheet.
- f) A candidate who comes after 9.30 AM shall not be permitted to enter the Examination Centre under any circumstances.
- g) Candidates must bring ONLY the following documents on the day of examination at the exam centre. Candidates who will not bring these will not be allowed to sit in the examination.
 - Printed copy of Admit Card downloaded from NTA website with passport size photograph (same as the photograph uploaded on the Application form)and left hand thumb impression affixed on it.
 - One passport size photograph (same as the photograph uploaded on the Online Application Form) for pasting on the specific space in the attendance sheet at Centre during the Examination.
 - Any one of the authorized photo IDs (must be original and valid-like School ID card/ PAN Card/Passport/any other valid photo ID issued by the Government.
- h) Candidates will be provided a face mask at the exam centre, which he/she must wear during his/her presence in the exam centre. He/she may also carry a container of hand sanitiser (50 mg) for his/her use.
- Candidates are not allowed to bring any barred item or any item which could be used for Unfair practices. Possession of any such article with the candidates inside the Centre premises will attract penalty of unfair practice.
- j) Candidates are advised in their own interest not to bring any of the barred items to the venue of the examination as arrangement for safe keeping will not be made and candidates found in possession of these items will not be allowed to enter the Examination Centre.
- k) Smoking in the examination centre is strictly prohibited.
- I) The Exam will start exactly at the time mentioned in the Admit Card and an announcement to this effect will be made by the Invigilator.
- m) Before the start of Examination, important instructions will be communicated to the candidates by the Invigilator for strict compliance by the candidates.
- n) A signal will be given at the beginning of the examination and at half-time. A signal will also be given before the closing time when the candidates must stop marking the responses.
- The candidates must sign twice on the Attendance Sheet at the specified place, first time immediately after the commencement of examination and second time while handing over the Answer Sheet to the Invigilator. The candidates are also required to

put their left hand thumb Impression/s in the space provided on the Attendance Sheet.

- p) The candidates must sign on the Admit Card at the specified place, in the presence of the invigilator and hand it over to the invigilator before leaving the exam centre.
- q) The candidate will check and ensure that the Exam Booklet contains as many number of pages as are written on the top of the cover page.
- r) No candidate will leave his/her seat or the Examination Room/Hall until the Exam concludes as per the schedule. Candidates should not leave the Room/Hall without handing over their OMR Sheets and Admit Card to the invigilator on duty.
- s) For those who are unable to appear on the scheduled date of exam for any reason, re-exam shall not be held by the NTA under any circumstances.

CHAPTER 11 USE OF UNFAIRMEANS/MALPRACTICE

11.1 DEFINITION

Use of unfair means or malpractice allows a candidate to gain an undue advantage over other candidates. It includes, but is not limited to:

- a) Being in possession of any item or article which has been prohibited or can be used unfairly, including any stationery item, communication device, accessories, eatable items, ornaments or any other material or information relevant or not relevant to the examination in the paper concerned;
- b) Using someone to write examination (impersonation) or preparing material for copying;
- c) Breaching examination rules or any direction issued by NTA from time to time in connection with the conduct of AISSEE 2021examination.
- d) Assisting other candidates to engage in malpractices, giving or receiving assistance of any kind, directly or indirectly or attempting to do so;
- e) Writing questions or answers on any material other than on the OMR answer sheet given by the Centre Superintendent for writing answers;
- f) Tearing of answer sheet, any page of the exam booklet etc.;
- g) Contacting or communicating or trying to do so with any person, other than the Examination Staff, during the examination time in the Examination Centre;
- h) Taking away the answer sheet out of the examination hall/room;
- i) Smuggling out answer sheet or part thereof;
- j) Threatening any of the officials connected with the conduct of the examination or threatening any of the candidates or using violence against anyone;
- k) Using or attempting to use any other undesirable method or means in connection with the examination;
- Manipulation and fabrication of online documents viz. admit card, rank letter, selfdeclaration, etc.;
- m) Forceful entry/exit in/from Examination Centre/Hall;
- n) Use or attempted use of any electronic device after entering the Examination Centre;
- o) Affixing/uploading of wrong/morphed photographs on the application form/admit card/proforma;
- p) Erasing or obliterating any information printed on the OMR answer sheet;
- q) Providing incorrect information on the answer sheet;
- r) Making fake claims by manipulating the responses in OMR sheet uploaded on website for challenge before or after declaration of result.
- s) Creating obstacles in smooth and fair conduct of examination or creating disturbance to others inside the examination hall/room/ centre.
- t) Making an approach or attempting to influence the outcome of the result after the examination.
- u) Any other malpractice declared as unfair means by the NTA.

11.2 PUNISHMENT FOR USING UNFAIR MEANS/MALPRACTICE

During the course of, before or after the examination if a candidate indulges in any of the above or similar incident, he/she shall be deemed to have used unfair practices and booked under UNFAIRMEANS (UFM) case. The candidate would be debarred for 3 years in future and shall also be liable for criminal action and /or any other action as deemed fit.

11.3 CANCELLATION OF RESULT

- a) The result of AISEE 2021 of the candidates who indulge in UnfairMeans/ Malpractice will be cancelled and will not be declared.
- b) Similarly, the result of those candidates who appear from the Centre other than the one allotted to them, write on the Exam booklet/OMR Sheet of other candidates or allow other candidates to write on their Exam Booklet/OMR Sheet will be cancelled (and will not be declared).

CHAPTER 12 POST EXAMINATION ACTIVITIES AND DECLARATION OF RESULT

12.1 DISPLAY OF SCANNED COPIES OF OMR SHEETS ON WEBSITE:

- a) NTA will display the scanned images of OMR Answer Sheets and recorded responses by the machine, of those candidates who apply for the same, online, by paying a non-refundable fee of Rs. 100/- through the website https://aissee.nta.nic.in . Exact date of display of scanned images of OMR Answer Sheets, would be communicated after the examination on NTA website.
- b) Applicants will be given an opportunity to submit representation against the OMR grading by paying a non-refundable processing fee of Rs. 200/- per question challenged.
- c) Representations made by the candidates against the OMR grading will be verified by the NTA from the actual record and the same will be updated in the data, if challenges are found to be correct. However, no intimation in this regard will be sent to individual candidate.
- d) Applicants are advised to visit website https://aissee.nta.nic.in for viewing and downloading image of OMR Answer Sheet by the candidates.

12.2 DISPLAY OF ANSWER KEY FOR CHALLENGE:

- a) The NTA will display provisional Answer Key of the questions, giving an opportunity to the candidates to challenge, in case of any doubt in the answer key on the website https://aissee.nta.nic.in. For exact date of display of Answer Key, candidates may regularly check updates on NTA website after the examination.
- b) Candidates will be given an opportunity to make online challenge, within a specified period, against the provisional Answer Key on payment of non refundable processing fee of Rs.200/- per answer challenged.
- c) Challenges made by the candidates will be verified by the NTA with the help of panel of subject experts. If found correct, the answer key will be revised accordingly. Based on the revised Final Answer Key, result will be prepared and declared.
- d) No individual candidate will be informed about the acceptance/non-acceptance of his/her challenge.
- e) The key finalized after the challenge will be final.

12.3 PROCEDURE FOR DECLARATION OF RESULT:

The National Testing Agency will evaluate the Answer Sheets using standard procedure and declare the results. The respective mark-sheet can be downloaded by individual candidates

through their login on the website https://aissee.nta.nic.in. Date of declaration of result will be hosted on NTA website.

There is no negative marking.

On examining of the representations by the subject experts, if it is found that more than one option are correct, then marks will be awarded to all those candidates who have attempted any one of the correct options.

If all options are found to be correct – Full marks to be awarded to all students, who have attempted the question.

If none of the options is correct/Question is found to be wrong – All students who appeared in the exam would be awarded full marks.

12.4 DECLARATION OF RESULT:

Results will be published by NTA on its website. They will also be published on the website of the respective schools. Candidates will be informed through email and SMS about it. Therefore candidates are advised not to call the NTA Help Desk or the concerned school to find out about the date or the results.

12.5 RESULTS & MERIT LIST:

NTA will prepare the result sheet in the format/s required by Sainik Schools Society. Schoolwise and category-wise merit list (separately for boys and girls and for Class VI and Class IX) will be prepared by NTA and hosted on NTA website.

The School shall notify the candidates, through local newspapers (English and Vernacular), about the publication of the Initial Call List and Final Merit List on its website. Candidates are advised to check the respective Sainik School website for the Initial Call List (with Dates of the Medical Exam), Final Merit List and any other information regarding admissions.

The Initial Call List which will be published on the website of the respective schools, before the Medical Exam, will be in the ratio of 1:3.

The Final Merit List, published by a Sainik School on its website on the designated date after the Medical Exam, shall include class-wise and category-wise roll numbers of candidates, in the order of their merit, reflecting Main List (equal to total number of seats in the category) and Waiting List (remaining candidates).

If the Waiting List of the Final Merit List is exhausted for any reason, including due to the candidates being medically unfit, or non submission of requisite documents during verification at the time of admission or candidates not joining due to personal reasons, the balance seats will be filled up as per the norms laid down for allotting unfilled seats under different categories.

In order to be eligible for admission to Sainik School for a particular academic year in case of General, OBC(NCL) and Defence/ex-servicemen category, it shall be necessary for a candidate to obtain a minimum of 25 marks in each section/subject and an aggregate of 40 marks in the AISSEE 2021.

However, in respect of candidates belonging to scheduled castes, scheduled tribes the minimum marks criteria shall not apply.

Scoring passing marks or being in the Waiting List does not assure candidates of admission which is based on school-wise, class-wise and category-wise vacancies and merit, subject to medical fitness.

12.6 INTER-SE-MERIT OF CANDIDATES IN CASE OF A TIE:

In case the total marks scored by two or more candidates in AISSEE 2021 are equal, the inter-se merit shall be determined as follows:

Marks obtained in the written exam will determine his/ her position in the Final Merit List. In case there is a tie with regard to overall marks, the marks for individual subjects/ factors will be considered in the following order of priority:-

Priority in Tie	Class VI	Class IX
Breaker		
1	Mathematics	Mathematics
2	Intelligence	Intelligence
3	Language	English
4	GK	General Science
5	Lower Age	Social Science
6	-	Lower Age

12.7 VALIDITY OF RESULT:

The validity of the result of AISSEE 2021 shall be only for the current admission year i.e. 2021-22 academic year for Class VI and Class IX and cannot be carried forwarded for the next session of admission for Class VI and Class IX.

12.8 RE-CHECKING/RE-EVALUATION OF ANSWER SHEETS:

- The machine–gradable Answer Sheets are evaluated with extreme care and are repeatedly scrutinized.
- There is no provision for re-checking/re-evaluation of the answer sheets. No correspondence in this regard will be entertained.

12.9 LEGAL JURISDICTION:

All disputes pertaining to the conduct of AISSEE- 2021 Examination including Results shall fall within the jurisdiction of Delhi only. Further, any legal question arising out of the Examination shall be entertained only when raised within 30 days from the declaration of result.

The Director (Administration) of the NTA shall be the official by whose designation the NTA may sue or be sued.

12.10 RETENTION POLICY:

The record of AISSEE 2021 would be preserved up to 90 days from the date of declaration of result.

CHAPTER 13 SPECIAL INSTRUCTIONS REGARDING COVID-19

NTA will implement Social Distancing measures as per Government of India Guidelines in current scenario of COVID-19 to ensure health & safety of the candidates. Adequate measures are implemented for safety of all without compromising the high standards, sanctity, and fairness in conduct of the examination. Candidates are also required to adhere to Guidelines and new process for Social Distancing and hygiene to ensure safety & health of their own and fellow candidates.

For safety purposes, candidates are advised not to bring anything other than permitted items.

13.1 PREPARATION AT CENTRE

- a) Standard Operating Procedures for implementing safety precautions and for maintaining required standard of hygiene will be implemented. Before the exam starts, Seating Area will be thoroughly sanitized- exam rooms, desk, chair etc. All door handles, staircase railing, lift buttons, etc will be disinfected.
- b) Gap between 2 seats will be maintained as per GOI guidelines.
- c) Hand Sanitizer will be available at entry and inside the exam venue at various places for candidates and Centre staff to use.
- d) Thermo guns will be available to check body temperature of candidates.
- e) The room/hall number will be informed to the candidates at the registration room.
- f) It is ensured that all the processes are touch free, to the maximum possible extent, to ensure Social Distancing norms.
- g) Candidate is required to reach Centre as per the Reporting/Entry time at Centre given in the Admit Card to avoid any crowding at the Centre at the time of entry and to maintain social distancing.
- h) All exam functionaries will wear mask and gloves at all points of time.

13.2 PRE-EXAM PREPARATION

- a) Candidate to check Reporting/ Entry time at Centre given in the Admit Card and to reach Centre as per Reporting Time **only** to avoid any crowding at the Centre at the time of entry and to maintain social distancing.
- b) Candidate should fill Admit card and Undertaking thereon as per instructions contained in the admit card, completely and properly.
- c) Candidates will be permitted to carry only the permitted items with them into the venue.

13.3 AT TIME OF ENTRY

a) Candidates should avoid coming with more than one escort (parent/guardian). Escorts shall remain outside the gate during the conduct of the examination and therefore it shall be their responsibility to maintain all health and safety norms with respect to COVID-19.

- b) Candidates need to maintain a space of at least 6 feet from each other at all times. Queue manager / ropes and Floor Marks will be arranged outside the Centre.
- c) Room number will not be displayed outside the Centre to avoid any crowding at any one place in any situation.
- d) Candidates will be required to sanitize hands by washing with soap and with Hand Sanitizer before entry in Centre. Hand sanitizer will be available at various locations in the Centre
- e) Candidate should bring duly filled in Admit Card and Undertaking thereon as per instructions contained in the admit card.
- f) They should not bring prohibited items to exam Centre as there are no arrangements available for their safe keeping.
- g) Candidates are permitted to carry drinking water in a transparent water bottle, a small bottle of sanitiser (50 mg), face masks and gloves.
- h) Candidates will be ushered in batches of 10 girls/boys into two different registration rooms, where thermal scanning will be carried out at the entry to that room.
- If the body temperature is higher than the COVID-19 norms, candidate would be required to take the exam in a separate room. Candidates are required to strictly adhere to instructions provided by Centre staff.
- j) All processes such as checking of temperature using thermo guns, frisking and verification of documents including admit card will be done inside the registration room.
- k) Contact free frisking will be carried out using Hand Held Metal Detectors.
- Candidate will display the following documents for verification to the exam functionary (invigilator on duty) standing across the table.
 - Admit card along with the undertaking with passport size photograph and thumb impression affixed thereon
 - Original and valid Identity proof
 - One additional photograph for affixing on the attendance register
- m) Candidate will be offered a fresh 3 Ply mask before entry. In order to stop chances of any UFM being used in the examination, the candidate is expected to wear the freshly provided mask at the Centre. The candidate will be required to remove the mask worn by him/ her from home and use only the mask provided at Centre, in the exam hall.
- n) Invigilator on duty insider the registration room would check the admit card, ID proof etc and direct the candidate to his exam room in batches of 5 each to maintain safe distance as per the social distancing norms.
- o) A candidate will be denied permission to appear in the examination, if he/ she violates the COVID-19 directives/advisories of Government (Central/State) applicable on the day of exam and instructions mentioned in the Admit Card.

13.4 DURING EXAMINATION

a) Before the exam starts, Seating Area will be thoroughly sanitized –exam rooms, desk, chair etc. Candidates can further sanitize the same with sanitizers that will be made available in the examination lab/room/hall.

b) Candidates are required to paste passport size photograph and sign on the Attendance Sheet after sanitizing hands with sanitizer.

13.5 AFTER EXAMINATION

- a) On completion of the exam, the candidates will be permitted to move out in an orderly manner, one candidate at a time maintaining a safe distance from each other. They are required to wait for instructions from invigilator and are not to get up from their respective seats until advised.
- b) Candidate must hand over the Admit Card to the invigilator on duty. If any candidate fails to hand over the admit card to the invigilator, action (which also includes disqualification from the exam) can be taken against him/her.

Appendix I

LIST OF SAINIK SCHOOLS WITH THEIR WEB ADDRESSES

SI.	State	Name of Sainik School	School Website	
No.				
1.	Andhra	Sainik School, Korukonda	www.sainikschoolkorukonda.org	
2.	Pradesh	Sainik School, Kalikiri	www. kalikirisainikschool.com	
3.	Arunachal Pradesh	Sainik School, East Siang	http://www.sainikschooleastsiang.com	
4.	Assam	Sainik School, Goalpara	www.sainikschoolgoalpara.org	
5.	Bihar	Sainik School, Nalanda	http://sainikschoolnalanda.bih.nic.in/SSNL.ht ml	
6.		Sainik School, Gopalganj	http://www.ssgopalganj.in/	
7.	Chattisgarh	Sainik School, Ambikapur	http://sainikschoolambikapur.org.in/home.ht ml	
8.	Gujarat	Sainik School, Balachadi	https://www.ssbalachadi.org/	
9.	Homiono	Sainik School, Kunjpura	https://www.sskunjpura.org/	
10.	Haryana	Sainik School, Rewari	http://www.ssrw.org/	
11.	Himachal Pradesh	Sainik School, SujanpurTira	http://www.sainikschoolsujanpurtira.org/	
12.	J&K	Sainik School, Nagrota	http://sainikschoolnagrota.com/	
13.	Jharkhand	Sainik School, Tilaiya	http://www.sainikschooltilaiya.org/	
14.	Komotoko	Sainik School, Bijapur	https://ssbj.in/	
15.	Karnataka	Sainik School, Kodagu	http://sainikschoolkodagu.edu.in/	
16.	Kerala	Sainik School, Kazhakootam	https://www.sainikschooltvm.nic.in/	
17	Madhya Pradesh	Sainik School, Rewa	http://www.sainikschoolrewa.ac.in/	
18.	Mahayaahtya	Sainik School, Satara	https://www.sainiksatara.org/	
19.	Maharashtra	Sainik School, Chandrapur	https://sainikschoolchandrapur.com/	
20.	Manipur	Sainik School, Imphal	https://ssimphal.nic.in/	
21.	Mizoram	Sainik School, Chhingchhip	https://ssimphal.nic.in/	
22.	Nagaland	Sainik School, Punglwa	https://sainikschoolpunglwa.nic.in/	
23.	Odiobo	Sainik School, Bhubaneswar	http://sainikschoolbhubaneswar.org/	
24.	Odisha	Sainik School, Sambalpur	http://www.sainikschoolsambalpur.in/	
25.	Punjab	Sainik School, Kapurthala	http://www.sskapurthala.com/	
26.	Daigathan	Sainik School, Chittorgarh	http://www.sschittorgarh.com/	
27.	Rajasthan	Sainik School, Jhunjhunu	https://ssjhunjhunu.com/	
28.	Tamil Nadu	Sainik School, Amaravathinagar	http://www.sainikschoolamaravathinagar.ed u.in/	
29.		Sainik School, Mainpuri	https://www.sainikschoolmainpuri.com/	
30.	Uttar Pradesh	Sainik School, Jhansi	https://ssjhansi.co.in/	
31.		Sainik School, Amethi	https://sainikschoolamethi.com	
32.	Uttarakhand	Sainik School, Ghorakhal	https://www.ssghorakhal.org/	
33.	West Bengal	Sainik School, Purulia	http://sainikschoolpurulia.com/	

Appendix II

TOPICS COVERED IN CLASS VI: MATHEMATICS

Total Question – 50

<u>Max Marks - 150</u>

S	Topics	S	Topics
No		No	
1	Natural Numbers	14	Conversion of Units
2	LCM and HCF	15	Roman Numerals
3	Unitary Method	16	Types of Angles
4	Fractions	17	Circle
5	Ratio and Proportion	18	Volume of Cube and Cuboids
6	Profit and Loss	19	Prime and Composite Numbers
7	Simplification	20	Plane Figures
8	Average	21	Decimal Numbers
9	Percentage	22	Speed and Time
10	Area and Perimeter	23	Operation on Numbers
11	Simple Interest	24	Complementary and
			Supplementary Angles
12	Lines and Angles	25	Arranging of Fractions
13	Temperature		

TOPICS COVERED IN CLASS VI: INTELLIGENCE

Total Question – 25

Max Marks - 50

Questions on Intelligence will be based on analogies (mathematical & verbal), pattern (spatial and mathematical), classification, visual, logical, reasoning etc.

TOPICS COVERED IN CLASS VI: LANGUAGE (ENGLISH)

Total Question – 25

S	Topics	S	Topics
No		No	
1	Comprehension Passage	14	Sentence Formation
2	Preposition	15	Antonyms
3	Article	16	Synonyms
4	Vocabulary	17	Adjectives
5	Verbs and Type	18	Interjection
6	Confusing Words	19	Idiom and Phrases
7	Question Tags	20	Collective Nouns
8	Types of sentence	21	Number
9	Tense forms	22	Gender
10	Kinds of Nouns	23	Adverbs
11	Kinds of Pronouns	24	Rhyming Words
12	Correct Spelling	25	Singular/Plural
13	Ordering of words in sentence		

TOPICS COVERED IN CLASS VI: LANGUAGE (HINDI)

Total Question – 25

S No	Topics	S No	Topics
1	.गद्यांश	13	क्रिया विशेषण की पहचान
2	विशेषण की पहचान	14	वचन बदलना
3	संज्ञा के भेदों की पहचान	15	अर्थ के आधार पर वाक्य भेद
4	.मुहावरे	16	वाच्य परिवर्तन
5	श्रुतिसमभिन्नार्थक शब्द	17	सर्वनाम की पहचान
6	अशुद्धिशोधन (वाक्य)	18	काल
7	विलोम शब्द	19	लिंग बदलना
8	पर्यायवाची शब्द	20	वर्ण विचार
9	संधि	21	वाक्य विचार
10	समास	22	लोकोक्तियाँ
11	.क्रिया	23	वर्तनी शुद्धि
12	उपसर्ग	24	प्रत्यय

TOPICS COVERED IN CLASS VI: LANGUAGE (REGIONAL)

<u>Total Question – 25</u> <u>Max Marks - 50</u>

Questions in the language (regional) section will be based on topics dealt till Class V;

TOPICS COVERED IN CLASS VI: GENERAL KNOWLEDGE

Total Question – 25

S	Topics	S	Topics
No		No	
1	Different Types of Scientific Devices Used in Daily Life.	15	Concepts on Mountain Terrain and Lifestyle
2	Icons and Symbols of India: National Insignia, National Emblem, Sports, Animal etc. (Elementary awareness of such symbols)	16	Historical Monuments
3	Major Religions of India (Elementary awareness about founder, place of origin, religious books and important ideas)	17	Shape of Earth and Gravitation (Basic concepts)
4	Art and Culture (Music, Classical and Folk Dance); Renowned Personalities, Instrumental and Vocal Music, Major Dance Forms	18	Non-Renewable Energy Sources (Fossil Fuels)
5	Defence (Equivalent Ranks in three services, Weapons, Aircraft, Missiles &Warships (Elementary awareness)	19	Food, Culture, Habitat, Languages etc of various regions (Basic concepts)
6	Sports and Games (India & World). Renowned personalities, major competitions and trophies associated with various games	20	Names of young ones of different animals
7	Super Senses (How do plants and animals sense their surroundings)	21	Functions of Body Parts of Plants and Animals
8	Relationship between Animals and Human Beings	22	International Organizations: Basic knowledge about structure, functioning and objectives of United Nations, World Bank etc.
9	Taste and Digestion (Basic concepts)	23	Indian Literary and Cultural Personalities: Names and fields of achievements
10	Cooking and Preserving Techniques	24	Indian Literary and Cultural Awards. (Names of the awards and recent recipients)
11	Germination and Seed Dispersal	25	Natural Calamities (Flood and Earthquake)
12	Traditional Water Harvesting Techniques	26	Evaporation, Condensation and Water Cycle (Basic concepts)
13	Experiment with Water on Everyday Life	27	Life of Farmers (Farming techniques)
14	Water Pollution and Microbial Diseases	28	Tribal Communities and Forest Produce

APPENDIX III

TOPICS COVERED IN CLASS IX: MATHEMATICS

Total Questions - 50

S	Topics	S No	Topics
No			
1	Rational Numbers	16	Average, Median, Mode
2	Linear Equations in One Variable	17	Probability
3	Understanding Quadrilaterals	18	Pie Chart
4	Data Handling (Bar Graph and Line Graph)	19	Direct & Inverse Proportions
5	Squares and Square Roots	20	Factorizations
6	Cubes and Cube Roots	21	Introduction to Graph
7	Comparing Quantities (Percentage, Profit and Loss)	22	Unitary Method
8	Algebraic Expressions and Identities	23	Divisibility Exam
9	Area and Perimeters	24	Triangles (Angle Sum Property)
10	Volumes and Surface Areas	25	Parallel Lines
11	Exponents and Powers	26	Simple Interest and Compound Interest
12	Playing with Numbers	27	Time and Work
13	Visualizing Solid Shapes	28	Area and Perimeter of Circles
14	Triangles (Pythagoras Theorem)	29	Algebraic Expression (Addition, Subtraction, Multiplication, Division)
15	Euler's Formula		

TOPICS COVERED IN CLASS IX: INTELLIGENCE

<u>Total Question – 25</u> <u>Max Marks – 50</u>

Questions on Intelligence will be based on analogies (mathematical & verbal), pattern (spatial and mathematical), classification, visual, logical, reasoning etc.

TOPICS COVERED IN CLASS IX: ENGLISH

Total Question - 25

S	Topics	S	Topics
No		No	
1	Spotting Errors	17	Sentence Improvement
2	Comprehension Passage	18	Change of sentence as directed
3	Antonyms	19	Sentence Formation
4	Synonyms	20	Types of Sentences
5	Prepositions	21	Phrase and Clauses
6	Articles	22	Kinds of Noun
7	Types of Verbs	23	Adjectives
8	Tense Form	24	Interjection
9	Narration	25	Question Tags
10	Voices	26	Adverbs
11	Modals	27	Conjunctions
12	Confusing Words	28	Conditions
13	Subject- Verb Agreement	29	Comparison of Adjectives
14	Correct Spellings	30	Personal Pronoun
15	Order of words in a sentence	31	Change of Gender
16	Idioms and Phrases	32	Change of Number

TOPICS COVERED IN CLASS IX: GENERAL SCIENCE

Total Question – 25

S No	Topics	S No	Topics
1	Fossil Fuel: Coal and Petroleum	14	Micro-Organisms
2	Combustion and Flame	15	Some Natural Phenomenon
3	Cell Structure and Function	16	How to find calorific value of fuel?
4	Reproduction in Plants and Animals	17	Electroplating and Artificial Jewellery
5	Force, Friction and Pressure	18	Relation between types of friction.
6	Sound and its basics	19	Cropping Seasons
7	Reflection and Dispersion of Light	20	Agricultural Practices
8	Metals and Non Metals	21	Conservation of Plants and Animals
9	Synthetic Fibres and Plastics	22	Biosphere Reserves, National Parks and Sanctuaries
10	Chemical Effects of Electric Current	23	Reaching the age of Adolescence
11	Stars and Solar Systems	24	Changes during Puberty
12	Pollution of Air and Water	25	Endocrine Glands and Hormones
13	Global Warming		

TOPICS COVERED IN CLASS IX: SOCIAL SCIENCE

Total Question – 25

S	Topics	S	Topics
No		No	
1	Revolt of 1857	20	Interior of Earth
2	Freedom Fighters	21	Climate Change
3	Important Freedom Movements	22	Earthquakes and Major Land
			Forms
4	Social and Caste Reforms	23	Types of Rainfall
5	Resources and sustainable	24	Major Grasslands
	development		
6	Rock cycle of water cycle	25	Types of Forests
7	Pressure and Wind System	26	Means of Transport
8	Land Soil and Water Resources	27	Communication
9	Minerals and Power Resources	28	Life in deserts
10	Indian Constitution and	29	Panchayat System
	Secularism		
11	Importance of Parliament	30	Local Self Government
12	Types of Agriculture	31	Law and Social Justice.
13	Types of Government and	32	Judiciary and Criminal Justice
	different tiers of Government		System
14	Understanding Markets	33	Marginalisation
15	Elections	34	Public Facilities
16	Role of Government in Health	35	Natural Vegetation and
			Wildlife
17	Delhi Sultanate	36	Industries
18	Mughals	37	Human Resources
19	Bhakti and Sufi Movement	38	Changes in the Arts

Appendix IV

LIST OF EXAM CITIES -AISSEE 2021

S No	Name of the school	State	City	School code	City code
1	SAINIK SCHOOL KALIKIRI	ANDHRA PRADESH, TELANGANA	ANANTAPUR	12013	120101
2	SAINIK SCHOOL KALIKIRI	ANDHRA PRADESH, TELANGANA	KALIKIRI	12013	120102
3	SAINIK SCHOOL KALIKIRI	ANDHRA PRADESH, TELANGANA	KURNOOL	12013	120103
4	SAINIK SCHOOL KALIKIRI	ANDHRA PRADESH, TELANGANA	NELLORE	12013	120104
5	SAINIK SCHOOL KALIKIRI	ANDHRA PRADESH, TELANGANA	PRAKASAM	12013	120105
6	SAINIK SCHOOL KALIKIRI	ANDHRA PRADESH, TELANGANA	TIRUPATHI	12013	120106
7	SAINIK SCHOOL KALIKIRI (AP)	ANDHRA PRADESH, TELANGANA	YSR DISTRICT	12013	120107
8	SAINIK SCHOOL KORUKONDA	ANDHRA PRADESH, TELANGANA	GUNTUR	12023	120201
9	SAINIK SCHOOL KORUKONDA	ANDHRA PRADESH, TELANGANA	HYDERABAD	12023	120202
10	SAINIK SCHOOL KORUKONDA	ANDHRA PRADESH, TELANGANA	KARIMNAGAR	12023	120203
11	SAINIK SCHOOL KORUKONDA	ANDHRA PRADESH, TELANGANA	RAJAMAHENDRAVA RAM	12023	120204
12	SAINIK SCHOOL KORUKONDA	ANDHRA PRADESH, TELANGANA	SRIKAKULAM	12023	120205
13	SAINIK SCHOOL KORUKONDA	ANDHRA PRADESH, TELANGANA	VIJAYAWADA	12023	120206
14	SAINIK SCHOOL KORUKONDA	ANDHRA PRADESH, TELANGANA	VISAKHAPATNAM	12023	120207
15	SAINIK SCHOOL KORUKONDA	ANDHRA PRADESH, TELANGANA	VIZIANAGARAM	12023	120208
16	SAINIK SCHOOL EAST SIANG	ARUNACHAL PRADESH	ITANAGAR	13011	130101
17	SAINIK SCHOOL EAST SIANG	ARUNACHAL PRADESH	PASIGHAT	13011	130102
18	SAINIK SCHOOL EAST SIANG	ARUNACHAL PRADESH	TAWANG	13011	130103
19	SAINIK SCHOOL GOALPARA	ASSAM	DIBRUGAR	14013	140101
20	SAINIK SCHOOL GOALPARA	ASSAM	EAST KHASI HILLS	14013	140102
21	SAINIK SCHOOL GOALPARA	ASSAM	EAST SIKKIM	14013	140103
22	SAINIK SCHOOL GOALPARA	ASSAM	GOALPARA	14013	140104
		•	•	•	

S No	Name of the school	State	City	School code	City code
23	SAINIK SCHOOL GOALPARA	ASSAM	KAMRUP METROPOLITAN	14013	140105
24	SAINIK SCHOOL GOALPARA	ASSAM	SONITPUR	14013	140106
25	SAINIK SCHOOL GOPALGANJ	BIHAR	DARBHANGA	15013	150101
26	SAINIK SCHOOL GOPALGANJ	BIHAR	EAST CHAMPARAN (MOTIHARI)	15013	150102
27	SAINIK SCHOOL GOPALGANJ	BIHAR	GOPALGANJ	15013	150103
28	SAINIK SCHOOL GOPALGANJ	BIHAR	MUZAFFARPUR	15013	150104
29	SAINIK SCHOOL GOPALGANJ	BIHAR	SARAN (CHAPRA)	15013	150105
30	SAINIK SCHOOL GOPALGANJ	BIHAR	SIWAN	15013	150106
31	SAINIK SCHOOL GOPALGANJ	BIHAR	VAISHALI (HAJIPUR)	15013	150107
32	SAINIK SCHOOL NALANDA	BIHAR	BEGUSARAI	15023	150201
33	SAINIK SCHOOL NALANDA	BIHAR	BHAGALPUR	15023	150202
34	SAINIK SCHOOL NALANDA	BIHAR	GAYA	15023	150203
35	SAINIK SCHOOL NALANDA	BIHAR	NALANDA	15023	150204
36	SAINIK SCHOOL NALANDA	BIHAR	PATNA	15023	150205
37	SAINIK SCHOOL NALANDA	BIHAR	PURNEA	15023	150206
38	SAINIK SCHOOL NALANDA	BIHAR	ROHTAS (SASARAM)	15023	150207
39	SAINIK SCHOOL AMBIKAPUR	CHHATTISGARH	BASTAR	17013	170101
40	SAINIK SCHOOL AMBIKAPUR	CHHATTISGARH	BILASPUR	17013	170102
41	SAINIK SCHOOL AMBIKAPUR	CHHATTISGARH	KANKER	17013	170103
42	SAINIK SCHOOL AMBIKAPUR	CHHATTISGARH	RAIGARH	17013	170104
43	SAINIK SCHOOL AMBIKAPUR	CHHATTISGARH	RAIPUR	17013	170105
44	SAINIK SCHOOL AMBIKAPUR	CHHATTISGARH	SURGUJA	17013	170106
45	SAINIK SCHOOL BALACHADI	GUJARAT	AHMEDABAD	22013	220101
46	SAINIK SCHOOL BALACHADI	GUJARAT	JAMNAGAR	22013	220102

S No	Name of the school	State	City	School code	City code
47	SAINIK SCHOOL BALACHADI	GUJARAT	SURAT	22013	220103
48	SAINIK SCHOOL KUNJPURA	HARYANA	AMBALA	23013	230101
49	SAINIK SCHOOL KUNJPURA	HARYANA	DELHI	23013	230102
50	SAINIK SCHOOL KUNJPURA	HARYANA	KARNAL	23013	230103
51	SAINIK SCHOOL KUNJPURA	HARYANA	ROHTAK	23013	230104
52	SAINIK SCHOOL REWARI	HARYANA	REWARI	23023	230201
53	SAINIK SCHOOL SUJANPUR TIRA	HIMACHAL PRADESH	BILASPUR	24013	240101
54	SAINIK SCHOOL SUJANPUR TIRA	HIMACHAL PRADESH	СНАМВА	24013	240102
55	SAINIK SCHOOL SUJANPUR TIRA	HIMACHAL PRADESH	DHARAMSHALA	24013	240103
56	SAINIK SCHOOL SUJANPUR TIRA	HIMACHAL PRADESH	MANDI	24013	240104
57	SAINIK SCHOOL SUJANPUR TIRA	HIMACHAL PRADESH	NAHAN	24013	240105
58	SAINIK SCHOOL SUJANPUR TIRA	HIMACHAL PRADESH	SHIMLA	24013	240106
59	SAINIK SCHOOL SUJANPUR TIRA	HIMACHAL PRADESH	SUJANPUR TIRA	24013	240107
60	SAINIK SCHOOL SUJANPUR TIRA	HIMACHAL PRADESH	UNA	24013	240108
61	SAINIK SCHOOL NAGROTA	JAMMU & KASHMIR	JAMMU	25013	250101
62	SAINIK SCHOOL NAGROTA	JAMMU & KASHMIR	KATHUA	25013	250102
63	SAINIK SCHOOL NAGROTA	JAMMU & KASHMIR	LEH	25013	250103
64	SAINIK SCHOOL NAGROTA	JAMMU & KASHMIR	SRINAGAR	25013	250104
65	SAINIK SCHOOL TILAIYA	JHARKHAND	BOKARO	26013	260101
66	SAINIK SCHOOL TILAIYA	JHARKHAND	CHAIBASA	26013	260102
67	SAINIK SCHOOL TILAIYA	JHARKHAND	DALTONGANJ	26013	260103
68	SAINIK SCHOOL TILAIYA	JHARKHAND	DEOGHAR	26013	260104
69	SAINIK SCHOOL TILAIYA	JHARKHAND	DHANBAD	26013	260105
70	SAINIK SCHOOL TILAIYA	JHARKHAND	DUMKA	26013	260106

S No	Name of the school	State	City	School code	City code
71	SAINIK SCHOOL TILAIYA	JHARKHAND	GIRIDIH	26013	260107
72	SAINIK SCHOOL TILAIYA	JHARKHAND	GUMLA	26013	260108
73	SAINIK SCHOOL TILAIYA	JHARKHAND	HAZARIBAG	26013	260109
74	SAINIK SCHOOL TILAIYA	JHARKHAND	JAMSHEDPUR	26013	260110
75	SAINIK SCHOOL TILAIYA	JHARKHAND	KODERMA	26013	260111
76	SAINIK SCHOOL TILAIYA	JHARKHAND	RANCHI	26013	260112
77	SAINIK SCHOOL TILAIYA	JHARKHAND	SAHIBGANJ	26013	260113
78	SAINIK SCHOOL BIJAPUR	KARNATAKA	BELGAUM	27013	270101
79	SAINIK SCHOOL BIJAPUR	KARNATAKA	BELLARY	27013	270102
80	SAINIK SCHOOL BIJAPUR	KARNATAKA	BIJAPUR	27013	270103
81	SAINIK SCHOOL BIJAPUR	KARNATAKA	DHARWAD	27013	270104
82	SAINIK SCHOOL BIJAPUR	KARNATAKA	GULBARGA	27013	270105
83	SAINIK SCHOOL KODAGU	KARNATAKA	BANGALORE URBAN	27023	270201
84	SAINIK SCHOOL KODAGU	KARNATAKA	BYLAKUPPE	27023	270202
85	SAINIK SCHOOL KODAGU	KARNATAKA	CHITRADURGA	27023	270203
86	SAINIK SCHOOL KODAGU	KARNATAKA	DAKSHIN KANNADA	27023	270204
87	SAINIK SCHOOL KODAGU	KARNATAKA	KODAGU	27023	270205
88	SAINIK SCHOOL KODAGU	KARNATAKA	MYSORE	27023	270206
89	SAINIK SCHOOL KODAGU	KARNATAKA	SHIMOGA	27023	270207
90	SAINIK SCHOOL KAZHAKOOTAM	KERALA	ERNAKULAM	28013	280101
91	SAINIK SCHOOL KAZHAKOOTAM	KERALA	KOTTAYAM	28013	280102
92	SAINIK SCHOOL KAZHAKOOTAM	KERALA	KOZHIKODE	28013	280103
93	SAINIK SCHOOL KAZHAKOOTAM	KERALA	PALAKKAD	28013	280104
94	SAINIK SCHOOL KAZHAKOOTAM	KERALA	THIRUVANANTHAPU RAM	28013	280105

S No	Name of the school	State	City	School code	City code
95	SAINIK SCHOOL REWA	MADHYA PRADESH	BHOPAL	30013	300101
96	SAINIK SCHOOL REWA	MADHYA PRADESH	GWALIOR	30013	300102
97	SAINIK SCHOOL REWA	MADHYA PRADESH	JABALPUR	30013	300103
98	SAINIK SCHOOL REWA	MADHYA PRADESH	REWA	30013	300104
99	SAINIK SCHOOL CHANDRAPUR	MAHARASHTRA	AMRAVATI	31013	310101
100	SAINIK SCHOOL CHANDRAPUR	MAHARASHTRA	AURANGABAD	31013	310102
101	SAINIK SCHOOL CHANDRAPUR	MAHARASHTRA	CHANDRAPUR	31013	310103
102	SAINIK SCHOOL CHANDRAPUR	MAHARASHTRA	NAGPUR	31013	310104
103	SAINIK SCHOOL CHANDRAPUR	MAHARASHTRA	NANDED	31013	310105
104	SAINIK SCHOOL SATARA	MAHARASHTRA	AHMEDNAGAR	31023	310201
105	SAINIK SCHOOL SATARA	MAHARASHTRA	BEED	31023	310202
106	SAINIK SCHOOL SATARA	MAHARASHTRA	JALGAON	31023	310203
107	SAINIK SCHOOL SATARA	MAHARASHTRA	KOLHAPUR	31023	310204
108	SAINIK SCHOOL SATARA	MAHARASHTRA	LATUR	31023	310205
109	SAINIK SCHOOL SATARA	MAHARASHTRA	MAHAD	31023	310206
110	SAINIK SCHOOL SATARA	MAHARASHTRA	MUMBAI CITY	31023	310207
111	SAINIK SCHOOL SATARA	MAHARASHTRA	NASHIK	31023	310208
112	SAINIK SCHOOL SATARA	MAHARASHTRA	PUNE	31023	310209
113	SAINIK SCHOOL SATARA	MAHARASHTRA	SATARA	31023	310210
114	SAINIK SCHOOL SATARA	MAHARASHTRA	SOLAPUR	31023	310211
115	SAINIK SCHOOL IMPHAL	MANIPUR	IMPHAL EAST	32013	320101
116	SAINIK SCHOOL IMPHAL	MANIPUR	UKHRUL	32013	320102
117	SAINIK SCHOOL IMPHAL	MANIPUR	WEST TRIPURA	32013	320103
118	SAINIK SCHOOL CHHINGCHHIP	MIZORAM	AIZAWL	34013	340101

S No	Name of the school	State	City	School code	City code
119	SAINIK SCHOOL CHHINGCHHIP	MIZORAM	CHHINGCHHIP	34013	340102
120	SAINIK SCHOOL CHHINGCHHIP	MIZORAM	LUNGLEI	34013	340103
121	SAINIK SCHOOL PUNGLWA	NAGALAND	DIMAPUR	35013	350101
122	SAINIK SCHOOL PUNGLWA	NAGALAND	КОНІМА	35013	350102
123	SAINIK SCHOOL PUNGLWA	NAGALAND	MON	35013	350103
124	SAINIK SCHOOL PUNGLWA	NAGALAND	PUNGLWA	35013	350104
125	SAINIK SCHOOL PUNGLWA	NAGALAND	TUENSANG	35013	350105
126	SAINIK SCHOOL BHUBANESWAR	ODISHA	BALASORE	36013	360101
127	SAINIK SCHOOL BHUBANESWAR	ODISHA	BERHAMPUR	36013	360102
128	SAINIK SCHOOL BHUBANESWAR	ODISHA	BHUBANESWAR	36013	360103
129	SAINIK SCHOOL BHUBANESWAR	ODISHA	DHENKANAL	36013	360104
130	SAINIK SCHOOL BHUBANESWAR	ODISHA	KORAPUT	36013	360105
131	SAINIK SCHOOL BHUBANESWAR	ODISHA	ROURKELA	36013	360106
132	SAINIK SCHOOL BHUBANESWAR	ODISHA	SAMBALPUR	36013	360107
133	SAINIK SCHOOL SAMBALPUR	ODISHA	BALASORE	36021	360201
134	SAINIK SCHOOL SAMBALPUR	ODISHA	KALAHANDI	36021	360202
135	SAINIK SCHOOL SAMBALPUR	ODISHA	SAMBALPUR	36021	360203
136	SAINIK SCHOOL KAPURTHALA	PUNJAB	AMRITSAR	38013	380101
137	SAINIK SCHOOL KAPURTHALA	PUNJAB	FARIDKOT	38013	380102
138	SAINIK SCHOOL KAPURTHALA	PUNJAB	KAPURTHALA	38013	380103
139	SAINIK SCHOOL KAPURTHALA	PUNJAB	LUDHIANA	38013	380104
140	SAINIK SCHOOL KAPURTHALA	PUNJAB	PATIALA	38013	380105
141	SAINIK SCHOOL CHITTORGARH	RAJASTHAN	AJMER	39013	390101
142	SAINIK SCHOOL CHITTORGARH	RAJASTHAN	CHITTORGARH	39013	390102

S No	Name of the school	State	City	School code	City code
143	SAINIK SCHOOL CHITTORGARH	RAJASTHAN	JAIPUR	39013	390103
144	SAINIK SCHOOL CHITTORGARH	RAJASTHAN	JODHPUR	39013	390104
145	SAINIK SCHOOL CHITTORGARH	RAJASTHAN	КОТА	39013	390105
146	SAINIK SCHOOL JHUNJHUNU	RAJASTHAN	BIKANER	39023	390201
147	SAINIK SCHOOL JHUNJHUNU	RAJASTHAN	JHUNJHUNU	39023	390202
148	SAINIK SCHOOL JHUNJHUNU	RAJASTHAN	SRI GANGANAGAR	39023	390203
149	SAINIK SCHOOL AMARAVATHINAG AR	TAMIL NADU	AMARAVATHINAGAR	41013	410101
150	SAINIK SCHOOL AMARAVATHINAG AR	TAMIL NADU	CHENNAI	41013	410102
151	SAINIK SCHOOL AMARAVATHINAG AR	TAMIL NADU	COIMBATORE	41013	410103
152	SAINIK SCHOOL AMARAVATHINAG AR	TAMIL NADU	PONDICHERRY	41013	410104
153	SAINIK SCHOOL AMARAVATHINAG AR	TAMIL NADU	THANJAVUR	41013	410105
154	SAINIK SCHOOL AMARAVATHINAG AR	TAMIL NADU	UDUMALPET	41013	410106
155	SAINIK SCHOOL JHANSI	UTTAR PRADESH	AGRA	44011	440101
156	SAINIK SCHOOL JHANSI	UTTAR PRADESH	ALLAHABAD	44011	440102
157	SAINIK SCHOOL JHANSI	UTTAR PRADESH	JHANSI	44011	440103
158	SAINIK SCHOOL JHANSI	UTTAR PRADESH	KANPUR NAGAR	44011	440104
159	SAINIK SCHOOL MAINPURI	UTTAR PRADESH	BAREILLY	44021	440201
160	SAINIK SCHOOL MAINPURI	UTTAR PRADESH	GORAKHPUR	44021	440202
161	SAINIK SCHOOL MAINPURI	UTTAR PRADESH	LUCKNOW	44021	440203
162	SAINIK SCHOOL MAINPURI	UTTAR PRADESH	MAINPURI	44021	440204
163	SAINIK SCHOOL MAINPURI	UTTAR PRADESH	VARANASI	44021	440205

S No	Name of the school	State	City	School code	City code
164	SAINIK SCHOOL AMETHI	UTTAR PRADESH	AMETHI	45011	450101
165	SAINIK SCHOOL AMETHI	UTTAR PRADESH	BAHRAICH	45011	450102
166	SAINIK SCHOOL AMETHI	UTTAR PRADESH	BALLIA	45011	450103
167	SAINIK SCHOOL AMETHI	UTTAR PRADESH	LUCKNOW	45011	450104
168	SAINIK SCHOOL GHORAKHAL	UTTARAKHAND	ALMORA	45023	450201
169	SAINIK SCHOOL GHORAKHAL	UTTARAKHAND	DEHRADUN	45023	450202
170	SAINIK SCHOOL GHORAKHAL	UTTARAKHAND	GHORAKHAL	45023	450203
171	SAINIK SCHOOL GHORAKHAL	UTTARAKHAND	HALDWANI	45023	450204
172	SAINIK SCHOOL GHORAKHAL	UTTARAKHAND	KOTDWAR	45023	450205
173	SAINIK SCHOOL GHORAKHAL	UTTARAKHAND	PITHORAGARH	45023	450206
174	SAINIK SCHOOL GHORAKHAL	UTTARAKHAND	ROORKEE	45023	450207
175	SAINIK SCHOOL GHORAKHAL	UTTARAKHAND	RUDRAPUR	45023	450208
176	SAINIK SCHOOL GHORAKHAL	UTTARAKHAND	SRI NAGAR	45023	450209
177	SAINIK SCHOOL PURULIA	WEST BENGAL	BARDHAMAN	46013	460101
178	SAINIK SCHOOL PURULIA	WEST BENGAL	KOLKATA	46013	460102
179	SAINIK SCHOOL PURULIA	WEST BENGAL	PORT BLAIR	46013	460103
180	SAINIK SCHOOL PURULIA	WEST BENGAL	PURULIA	46013	460104
181	SAINIK SCHOOL PURULIA	WEST BENGAL	SILIGURI	46013	460105

RESERVATION IN CATEGORIES & VACANCIES.

Illustration for total vacancies of 100:

 (a) Total seats
 100

 (b) Home State/UT 67%:
 67

 (c) Other States/UT 33%:
 33

Further distribution of seats within Home State/UT (List-A) and Other States/UT (List-B)may be as under:-

Ser	Category	List – A	List - B	Total	
		67	33		
		(All candidates belonging to the	(All candidates belonging to Other	100	
		Home State/UT)	States/UT)		
(a)	SC	15% of 67 = 10	15% of 33 = 05	15	
(b)	ST	7.5% of 67 = 05	7.5% of 33 = 02	07	
(c)	OBC-NCL	27 % of 67 = 18	27 % of 33 = 09	27	
	Balance	67 – (10 + 05 + 18)= 34	33 - (05 + 03 + 09) = 16	50	
	Seats			30	
(d)	Defence	25% of 34 = 09	25% of 17 = 04	13	
(f)	General	Balance of 34- 09 = 25	Balance of 17- 04 = 13	38	
(g)	Total	67	33	100	

Therefore, total allocation of seats will be as under:-

 SC:
 15(List A-10 = List B-05)

 ST:
 07(List A-05 = List B-02)

 OBC-NCL:
 27 (List A-18 = List B-09)

 Defence:
 13 (List A-09 + List B-04)

 General:
 38 (List A-25 + List B-13)

Total = 100

At least one seat per category will be allotted in girls admission. Category-wise percentage of reservation will be maintained by the combined strength of boys and girls together.

If any of the reserved categories (SC, ST or OBC) is/ are not available within the Home State/ UT, the seats shall be distributed among the available categories within the Home State/ UT in order that 67% of the seats remain with the Home State/ UT. In the illustration above, if there are no SC and OBC Category in a particular Home State / UT, the distribution of seats to the available categories within the Home State / UT shall be as under:-

^{*} Candidates (Boys only) belonging to Other States/ UT will be allotted seats in their category as per merit, subject to a maximum limit of 25% of the total vacancies in the category for each State or Union Territory. E.g. If there are 10 seats in Other States/UT General Category, Candidates of any particular State/ UT will not be granted more than 3 seats (25% of 10 or 2.5 rounded off to 3).

S No	Category	List – A
		67
		(All candidates belonging to the
		Home State/UT)
(a)	SC	Not available
(b)	ST	7.5% of 67 = 05
(c)	OBC-NCL	Not available
	Balance Seats	67 – (05)= 62
(d)	Defence	25% of 62 = 16
(f)	General	Balance of 62- 16 = 56
(g)	Total	67

NOTE: Once registered change of Name, Gender and other details including Category is not permitted (Adequate warning to be given to candidates before registration- Edit option only till final stage of payment). Once the online application form is filled, it can be edited/ amended/ corrected till the payment of the registration fee and before the last date of submission.

Annexure VI

TENTATIVE LIST OF VACANCIES FOR ACADEMIC YEAR 2021-22

SI No	Name of School	Class-VI Boys Vacancies (Tentative)	Class-VI Girls Vacancies (Tentative)	Class-VI Total Vacancies (Tentative)	Class-IX Total Vacancies (Tentative)	Categories with Vacancies in Class-IX (Tentative)
1	SS AMBIKAPUR	90	10	100	22	Vacancies in all Categories
2	SS AMRAVATHI NAGAR	80	10	90	12	Vacancies in SC(H), ST(H), OBC(H), Def(H), Gen(H), SC(O), OBC(O), Def(O) & Gen(O)
3	SS AMETHI	80	10	90	0	Nil Vacancy in Class IX
4	SS BALACHADI	60	10	70	0	Nil Vacancy in Class IX
5	SS BHUBANESWAR	55	10	65	0	Nil Vacancy in Class IX
6	SS BIJAPUR	99	11	110	0	Nil Vacancy in Class IX
7	SS CHANDRAPUR	80	10	90	90	Vacancies in all Categories
8	SS CHHINGCHHIP	70	10	80	12	Vacancies in SC(H), ST(H), OBC(H), Def(H), Gen(H), SC(O), OBC(O), Def(O) & Gen(O)
9	SS CHITTORGARH	90	10	100	12	Vacancies in SC(H), ST(H), OBC(H), Def(H), Gen(H), SC(O), OBC(O), Def(O) & Gen(O)
10	SS EAST SIANG	60	10	70	0	Nil Vacancy in Class IX
11	SS GHORAKHAL	55	10	65	22	Vacancies in all Categories
12	SS GOALPARA	60	10	70	12	Vacancies in SC(H), ST(H), OBC(H), Def(H), Gen(H), SC(O), OBC(O), Def(O) & Gen(O)
13	SS GOPALGANJ	70	10	80	0	Nil Vacancy in Class IX
14	SS IMPHAL	60	10	70	0	Nil Vacancy in Class IX
15	SS JHANSI	80	10	90	0	Nil Vacancy in Class IX
16	SS JHUNJHUNU	90	10	100	0	Nil Vacancy in Class IX
17	SS KALIKIRI	60	10	70	30	Vacancies in all Categories
18	SS KAPURTHALA	50	10	60	12	Vacancies in SC(H), OBC(H), Def(H), Gen(H), SC(O), OBC(O), Def(O) & Gen(O)
19	SS KAZHAKOOTAM	70	10	80	40	Vacancies in all Categories
20	SS KODAGU	70	10	80	12	Vacancies in SC(H), ST(H), OBC(H), Def(H), Gen(H), SC(O), OBC(O), Def(O) & Gen(O)
21	SS KORUKONDA	68	10	78	22	Vacancies in all Categories
22	SS KUNJPURA	83	10	93	22	Vacancies in SC(H), OBC(H), Def(H), Gen(H), SC(O), ST(O), OBC(O), Def(O) & Gen(O)
23	SS MAINPURI	80	10	90	0	Nil Vacancy in Class IX

SI No	Name of School	Class-VI Boys Vacancies (Tentative)	Class-VI Girls Vacancies (Tentative)	Class-VI Total Vacancies (Tentative)	Class-IX Total Vacancies (Tentative)	Categories with Vacancies in Class-IX (Tentative)
24	SS NAGROTA	40	10	50	0	Nil Vacancy in Class IX
25	SS NALANDA	70	10	80	15	Vacancies in SC(H), ST(H), OBC(H), Def(H), Gen(H), SC(O), OBC(O), Def(O) & Gen(O)
26	SS PUNGLWA	99	11	110	30	Vacancies in ST(H), Def(H), Gen(H), SC(O), ST(O), OBC(O), Def(O) & Gen(O)
27	SS PURULIA	65	10	75	15	Vacancies in SC(H), ST(H), OBC(H), Def(H), Gen(H), SC(O), OBC(O), Def(O) & Gen(O)
28	SS REWA	44	10	54	0	Nil Vacancy in Class IX
29	SS REWARI	75	10	85	15	Vacancies in SC(H), OBC(H), Def(H), Gen(H), SC(O), OBC(O), Def(O) & Gen(O)
30	SS SATARA	80	10	90	12	Vacancies in SC(H), ST(H), OBC(H), Def(H), Gen(H), SC(O), OBC(O), Def(O) & Gen(O)
31	SS SUJANPUR TIRA	44	10	54	12	Vacancies in SC(H), ST(H), OBC(H), Def(H), Gen(H), SC(O), OBC(O), Def(O) & Gen(O)
32	SS SAMBALPUR	90	10	100	0	Nil Vacancy in Class IX
33	SS TILAIYA	103	11	114	12	Vacancies in SC(H), ST (H), OBC (H), Def (H), Gen(H), SC(O), OBC(O), Def(O) & Gen(O)
Leg	end - (H) = Home St	ate & (O) = O	ther States			

<u>Note</u>: The vacancies reflected above are based on the current strength of Class XII and existing deficiencies in other classes (against the total authorised strength of the school). The number of vacancies is subject to withdrawal of cadets on various grounds. The transfer out of cadets will determine the consequent number of admissions. However there will not be any change if the present status is 'Nii' in any of the category/ class.

FORMAT OF THE OBC NON-CREAMY LAYER(NCL) CERTIFICATE

FORM OF CERTIFICATE TO BE PRODUCED BY OTHER BACKWARD CLASSES NCL) APPLYING FOR ADMISSION TO CENTRAL EDUCATIONAL INSTITUTIONS (CEIs), UNDER THE GOVERNMENT OF INDIA

This to certify that Shri/Smt./Kum*	Son/ Daughter* of Shri/Sm				
-	of Village/ Town*	District/			
Division* in the		belongs to			
the	community that is reco	gnized as a backward class			
under Government of India**, Ministry of dated		powerment's Resolution No***. Shri/Smt./Kum.*			
	his/ her family ord	linarily reside(s) in the			
State/ Union Territory.					
This is also to certify that he/she does N mentioned in Column 3 of the Schedule to Training O.M. No. 36012/22/93 Estt. (SC 36033/2004 Estt. (Res.) dated 09/03/2004, fudd. 30/05/2014****.	the Government of India T) dated 08/09/93 which	, Department of Personnel & n is amended vide OM No.			
Place:	District Magistrate/ Dep	outy Commissioner/			
Dated: Any of	other Competent Authority	•			

NOTE:

- 1. The term 'Ordinarily resides' used here will have the same meaning as in Section 20 of the Representation of the people Act, 1950.
- 2. The authorities competent to issue Caste Certificates are indicated below:
- (i) District Magistrate/ Additional Magistrate/ Collector/ Deputy Commissioner/ Additional Deputy Commissioner/ Deputy Collector/ 1st Class Magistrate/ Sub Divisional magistrate/ Taluka Magistrate/ Executive Magistrate/ Extra Assistant Commissioner (not below the rank of 1st Class Stipendiary Magistrate).
- (ii) Chief Presidency Magistrate/ Additional Chief Presidency Magistrate/ Presidency Magistrate.
- (iii) Revenue Office not below the rank of Tehsildar and
- (iv) Sub Divisional Officer of the area where the candidate and/or his family

^{*-} Please delete word(s) which are not applicable.

^{**-} As listed in the Annexure (for FORM OBC NCL).

^{***-} The authority issuing the certificate needs to mention the details of Resolution of Government of India, in which the caste of the candidate is mentioned as OBC.

^{****-} As amended from time to time.

DECLARATION/UNDERTAKING-FOR OBC (NCL) CANDIDATES ONLY

I,	son/daughter of Shri	
resident of Village/Town/City	DistrictState h	hereby
declare that I belong to the	Community which is recognized as a Backward	l Class
by the Government of India for the pur	rpose of reservation in services as per orders contain	ned in
Department of Personnel and Training	g Office Memorandum No.36012/22/93- Estt.(SCT),	dated
8/9/1993. It is also declared that I do no	ot belong to persons/ Sections (Creamy Layer)mention	ned in
Column3 of The Schedule to the above	ve referred Office Memorandum, Dated 8/9/1993, wh	hich is
Modified vide Department of Personr	nel and Training Office Memorandum No. 36033/	1/2013
Estt.(Res.) dated 27th May, 2013.		
Place:	Signature of the Candidate	
1 1000.	digitatore of the darididate	
Date:		

- Declaration/undertaking not signed by candidate will be rejected.
- False declaration will render the applicant liable for termination of registration at any time. Creamy Layer Definition OBC Creamy layer is defined comprehensively at http://ncbc.nic.in/html/creamylayer.html

APPENDIX VIII

FORMAT OF THE SERVING CERTIFICATE (FOR SERVING DEFENCE CATEGORY PERSONNEL)

Date

Th	is is to cert	ify that	No	Rank	Nan	ne					
Father/	Mother	of			is	current	tly	in	se	ervice	in
the			. (Indian	Army/Indian	Navy/Indian Air	Force)	and	his ,	/her	address	of
residence	is as mentio	ned be	elow:								
Place:					Signature o	of the Co	mpet	tent A	Autho	ority	
(Ex- service	emen are re	equired	l to submi	it relevant pro	of from the Pens	ion Payr	ment	Orde	er or	PPO)	

APPENDIX -IX

FORMAT CASTE CERTIFICATE FOR SCHEDULED CASTE/ TRIBE CANDIDATE

1. This is to certify that Shri/Smt/Kumari	Date of
Birth Son/Daughter	ofof
village/town inbelongs to the	
Constitution (Scheduled Caste) Order, 1950. The	Constitution (Scheduled Caste)Union Territories
Order, 1951. The Constitution (Scheduled Tribes) U	Inion Territories Order. 1951, as amended by the
SCs And STs List (Modification) Order. 1950; The	, ,
Reorganization Act, 1966; The State Of HP Act, 197	, ,
1971 and the SCs And STs Order (Amendment) Ac	
Order, 1956. The Constitution (Andaman & Nicobar	, ·
STs Order(Amendment)Act, 1976. The Constitution	,
Constitution (Dadra And Nagar Haveli) STs Order, 1964. The Constitution Scheduled Tribes (Uttar Practical Constitution Scheduled Tribes)	•
& Diu) SCs Order, 1968. The Constitution (Nagala	,
SCs Order, 1968 or any such Govt. of India directive	,
,	
2. Shri/Smt/Kumari	and/or his/her family ordinarily reside(s)
in Village/ Townof District	of State/Union Territory of
O Applicable in the case of CO/OT pages	who have reinvested from Otata/Union Tamitam
Applicable in the case of SC/ST persons v Administration to another State/Union Territory. The	,
Certificate to Shri/Smt	
Shri/Smt/Kumari of	
District/Division	-
who belongs to the	•
Scheduled Tribe in the State/Union Territory issued	d by the (Name of the
prescribed authority) vide their No Da	ted
	Signature Designation (with Seal of Office)
Place(State/Union Territory)	
Date	

*Please delete the words which are not applicable. Please quote specific presidential order.

Note: The term ordinarily reside(s) used here has the same meaning as in section 20 of the representation of the people's act, 1950.

List of Authorities Empowered to Issue SC/ST Certificates

- District Magistrate/Additional District Magistrate/Deputy Commissioner/Additional Deputy Commissioner/ Deputy Collector/ 1st Class Stipendiary Magistrate/ City Magistrate/Subdivisional Magistrate/Taluka Magistrate /Executive Magistrate/Extra Assistant Commissioner not below the rank of 1st class Stipendiary Magistrate.
- 2. Chief Presidency Magistrate/Additional Chief Presidency Magistrate/Presidency Magistrate 3. Revenue Officers, not below the rank of Tehsildar
- 3. Sub-divisional Officer of the area where the candidate and/or his family normally resides
- 4. Administrator/Secretary to Administrator/Development Officer(Lakshadweep Islands)
- 5. Certificate issued by any other authority will be rejected

REPLICA



All India Sainik School Entrance Exam AISSEE 2021



NEW CANDIDATE REGISTRATION ONLY REGISTERED CANDIDATES SIGN IN Steps to apply online Application Form: AISSEE - 2021 Application No : Apply for Online Registration Password : Fill Online Application Form Enter Security Pin : Upload Scanned Photo & Signature Security Pin : 282Q4P Pay Examination Fee Application Form : AISSEE - 2021 Forgot Password ? Forgot Application No ? NEW REGISTRATION Image Upload Instructions and Procedure for online submission of Application Form Download Information Bulletin 1. Please read the instructions, procedure and Information Bulletin carefully before you start filling the Application Form. 2. Candidate can apply 'ON-LINE' only through official website https://aissee.nta.nic.in. 3. Please ensure your eligibility as per the criteria laid down for AISSEE. **Examination Fees** EXAMINATION FEE DETAIL Category Fee Amount Rs. 550/-General/OBC (NCL)/Wards of Defence Personnel SC/ST Rs. 400/-Processing charges and Goods & Service Taxes (GST) are to be paid by the candidate, as applicable. 5. The fee may be submitted through Net Banking/Debit Card/Credit Card/UPI/Paytm Services. Application Procedure: Steps to be followed to apply online Register for Online Application Form and note down system generated Application Number. The candidate should supply all the details while filling the Online Application Form and is also required to create PASSWORD and choose Security Question and enter his/her Answer. After successful submission of the personal details, Application number will be generated and it will be used to complete the remaining Steps of the Application Form and will also be required for all future correspondence. Step 2: Complete the Application Form Candidate can login with the system generated Application Number and created Password for completing the Application Form.

Step 3: Upload Scanned Images of following:

- Candidate Photograph
- **Cndidate Signature**
- Candidate Thumb Impression
- Date of birth certificate
- Domicile certificate
- Caste certificate, if applicable
- Service Certificate, if the applicant is the ward of serving defence personnel and PPO if the candidate is the ward of ex-serviceman.
 - 1. The recent photograph should be coloured or black/white (but clear contrast).
 - 2. Scanned photograph, signature and thumb impression should be in JPG/JPEG format.
 - 3. Size of scanned photograph should be between 10 kb to 200 kb.

 - 4. Size of scanned signature should be between 4 kb to 30 kb.
 5. Size of scanned thumb impression should be between 4 kb to 30 kb. 6. Date of birth, domicile, caste certificate and service certificate are of size 50 kb to 500 kb.

Note: Upload the correct Photograph, Signature, thumb impression and other certificates as the facility for correction will not be given.

Pay Examination Fee by Net Banking/Debit Card/Credit Card/UPI/Paytm Services:
The candidate has to select Net banking/Debit card/Credit card/UPI/Paytm Services option to pay the application fee and follow the online instruction to complete the payment of fee. After successful payment, candidate will be able to print the Confirmation Page. In case the Confirmation Page is not generated after payment of fee then the transaction is cancelled and the candidates have to approach the concerned bank for refund of amount. However the candidate has to make another payment/transaction, in case the Confirmation Page is not generated.

THESE STEPS CAN BE DONE TOGETHER OR SEPARATELY ALSO.

7. Important Instruction about PASSWORD

- 1. During online form filling, candidate will be required to choose PASSWORD and Security Question and its Answer. Candidate is advised to record/remember their password for all future logins.
- 2. For subsequent logins, candidate will be able to login directly with their respective system generated Application Number and the chosen Password.

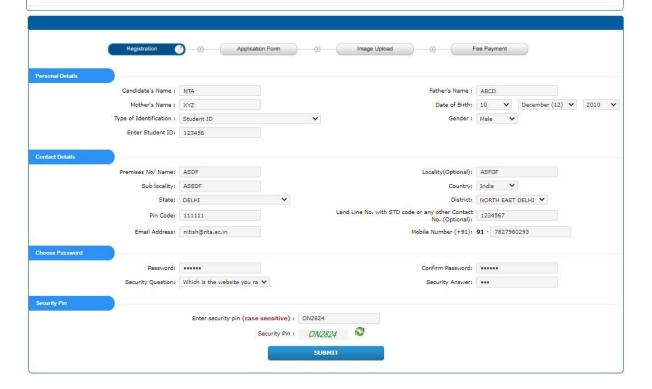
 3. Candidate is advised not to disclose or share their password with anybody. Neither NTA nor NIC will be responsible for violation or misuse of the password of a candidate.

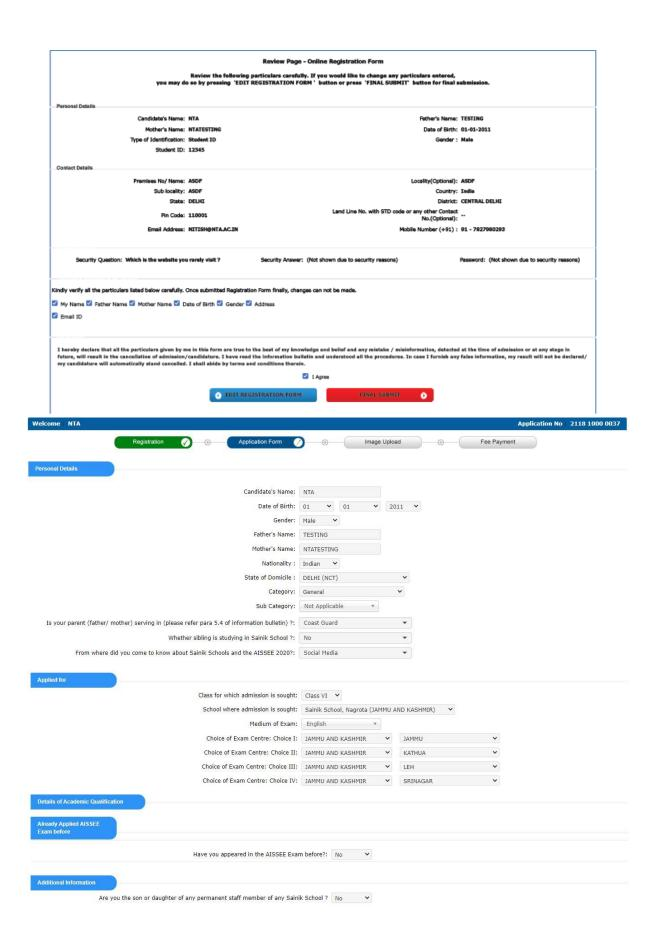
- Candidate can change his/her passwords after login, if desired.
 Candidate should remember to log out at the end of their session so that the particulars of the candidate cannot be tampered or modified by unauthorized persons.

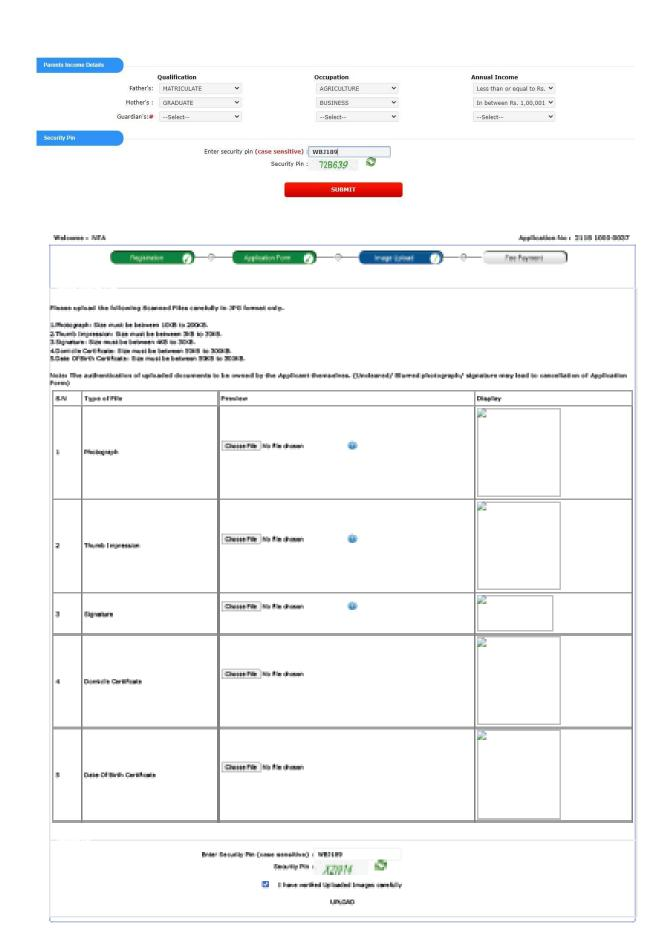
8. How to reset your Password : The following options are available to reset Password

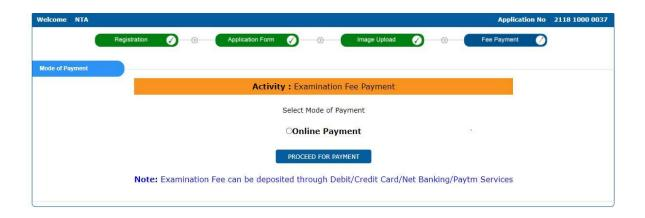
- 1. Using Security Question & its Answer you chosen during Form filling .
- Using a verification code sent via text message (SMS) to your Registered Mobile No.
 Using a reset link sent via Email to your Registered Email address.
- The Application Number printed on the computer generated Confirmation Page must be mentioned in all such correspondences. It is therefore essential to note down the application
- 10. Only one application is to be submitted by a candidate. More than one application i.e. Multiple application forms submitted by a candidate will be rejected.
 - ✓ I have downloaded Information Bulletin, read and understood all the instructions.

Click Here To Proceed











NATIONAL TESTING AGENCY

C-20, 1A/8, Sector 62, IITK Outreach Centre, NOIDA-201309

Help Desk will be open from 10.00 am to 5.00 pm on all weekdays. 8287471852, 8178359845; 9650173668, 9599676953, 8882356803 e-mail: aissee@nta.ac.in